

ENCLADTM SOLID SHEET *

ENCLADTM EN04 SUPPORT SYSTEM HOOK ON SECRET FIXED

DRAWING REGISTER			
PAGE	DETAIL DESCRIPTION	DETAIL#	REV.
00/15	COVER PAGE	00	NOV 22
01/15	CAVITY SET OUT	01	NOV 22
02/15	SCHEMATIC	02	NOV 22
03/15	VERTICAL PANEL JOINT DETAIL (PLAN VIEW)	03	NOV 22
04/15	BRICKWALL ABUTMENT DETAIL (PLAN VIEW)	04	NOV 22
05/15	INTERNAL CORNER PANEL DETAIL (PLAN VIEW)	05	NOV 22
06/15	EXTERNAL CORNER PANEL DETAIL (PLAN VIEW)	06	NOV 22
07/15	WINDOW JAMB DETAIL (PLAN VIEW)	07	NOV 22
08/15	DOOR JAMB DETAIL (PLAN VIEW)	08	NOV 22
09/15	CONCRETE WALL ABUTMENT DETAIL (PLAN VIEW)	09	NOV 22
10/15	HORIZONTAL PANEL JOINT DETAIL (SECTION VIEW)	10	NOV 22
11/15	PARAPET FLASHING DETAIL (SECTION VIEW)	11	NOV 22
12/15	WINDOW HEAD DETAIL (SECTION VIEW)	12	NOV 22
13/15	DOOR HEAD DETAIL (SECTION VIEW)	13	NOV 22
14/15	WINDOW SILL DETAIL (SECTION VIEW)	14	NOV 22
15/15	BRICKWALL AT BASE DRIP DETAIL (SECTION VIEW)	15	NOV 22

PART OF THE THERMOSASH GROUP COMPANIES

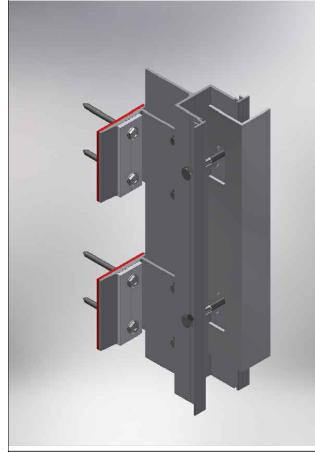






PYRIGHT: THESE DESIGNS, DETAILS AND/OR SPECIFICATIONS AND THE COPYRIGHT THEREIN INSITE FACADES LTD.

DISCLAIMER: THESE DETAILS ARE PROVIDED FOR INDICATIVE PURPOSES ONLY. CONSTRUCTION/SYSTEM DETAILS CAN VARY DEPENDING ON PROJECT SPECIFIC SPECIFICATION AND ENGINEERING REQUIREMENTS. THE DESIGNER IS RESPONSIBLE FOR ENSURING DETAILS SATISFY ALL NEW ZEALAND BUILDING CODE CLAUSES. THE DESIGNER IS RESPONSIBLE FOR ENSURING BUILDING WRAPS, FIRESTOPS AND INSULATION/SPECIFICATION COMPLY WITH MANUFACTURERS RECOMMENDATIONS AND NZBC REQUIATIONS. REFER TO INSTIF WEBSITE FOR FULL TERMS AND CONDITION.



	* SOLID SHEET OPTIONS		
•	SOLID ALUMINIUM		
•	ALUCOLUX®		
•	PERFORATED ALUMINIUM		
•	STAINLESS STEEL		
•	COPPER		
•	SOLID ZINC		

Cladding Type:

ENCLAD™ SOLID SHEET *

Support System:

ENCLAD™ EN04 - HOOK ON SECRET FIXED

Detail Description:
COVER PAGE

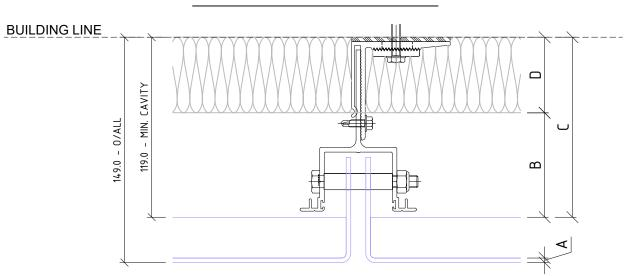
Scale @ A3 :	Rev.: NOV 2022
System #:	Detail # :
SS-EN04-HOP-SF2	00

ENCLAD™ RAINSCREEN SYSTEMS

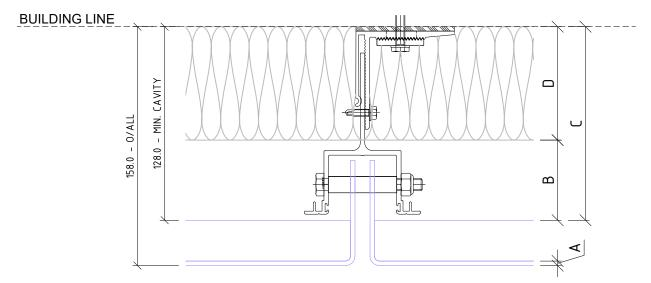


101 STATION ROAD, PENROSE, AUCKLAND 1061 NEW ZEALAND

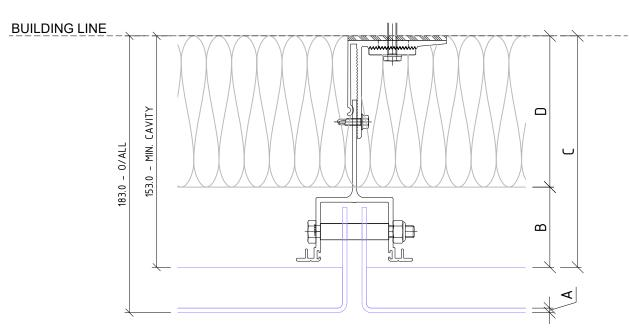
EN04 - ADJUSTABLE SYSTEM CAVITY



$\frac{50 \text{mm THICK INSULATION}}{\text{IN CAVITY ZONE}}$



75mm THICK INSULATION IN CAVITY ZONE



CAVITY SET OUT

ENCLADTM SOLID SHEET *

100mm THICK INSULATION IN CAVITY ZONE

PART OF THE THERMOSASH GROUP COMPANIES







DPYRIGHT: THESE DESIGNS, DETAILS AND/OR SPECIFIC

DISCLAIMER: THESE DETAILS ARE PROVIDED FOR INDICATIVE PURPOSES ONLY. CONSTRUCTION/SYSTEM DETAILS CAN VARY DEPENDING ON PROJECT SPECIFIC SPECIFICATION AND ENGINEERING REQUIREMENTS. THE DESIGNER IS RESPONSIBLE FOR RESURING DETAILS SATISTY ALL NEW ZELAND BUILDING CODE CLAUSES. THE DESIGNER IS RESPONSIBLE FOR RUSURING BUILDING WARPS, FIRESTOPS AND INSULATION/SPECIFICATION COMPLY WITH MANUFACTURERS RECOMMENDATIONS AND NZEC REGULATIONS. REPER TO INSUTE WEESTE FOR PULL TERMS AND CONDITIONS.

LEGEND		
A ENCLAD™ SOLID SHEET * B 53mm - 69mm NOMINAL VENTILATION ZONE (AIR GAP)		
		С
D	** 50mm INSULATION (OPTION BY INSITE) FIRE STOP (OPTION BY INSITE)	
**	OTHER OPTIONS AVAILABLE (PROJECT SPECIFIC) 128mm SYSTEM CAVITY FOR 75mm THICK INSULATION 153mm SYSTEM CAVITY FOR 100mm THICK INSULATION	

* SOLID SHEET OPTIONS		
•	SOLID ALUMINIUM	
•	ALUCOLUX®	
•	PERFORATED ALUMINIUM	
•	STAINLESS STEEL	
•	COPPER	
•	SOLID ZINC	

Cladding Type:

ENCLAD™ SOLID SHEET *

Support System:

ENCLAD™ EN04 - HOOK ON SECRET FIXED

Detail Description : CAVITY SETOUT (PLAN VIEW)

 Scale @ A3 : 1:2.5
 Rev. : NOV 2022

 System # :
 Detail # :

ENCLAD™ RAINSCREEN SYSTEMS



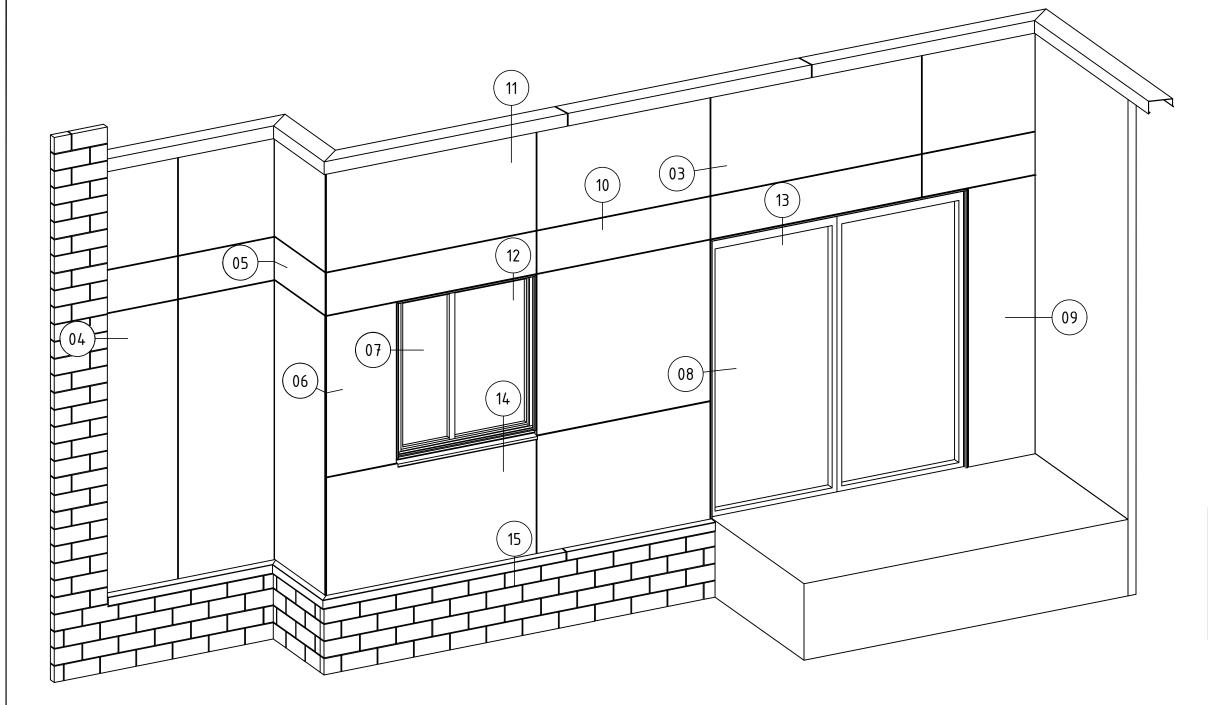
SS-EN04-HOP-SF2

101 STATION ROAD, PENROSE, AUCKLAND 1061 NEW ZEALAND

P: +64 9 307 1529 www.insitefacades.co.nz

ADJUSTABLE SYSTEMS ACCOMODATE BUILDING TOLERANCE AND INCORPORATION OF INSULATION FOR H1 REQUIREMENTS - STANDARD SYSTEM CAVITY SHOWN - BESPOKE OPTIONS AVAILABLE FOR PROJECT SPECIFIC REQUIREMENTS





O2 SCHEMATIC ENCLADTM SOLID SHEET * PART OF THE THERMOSASH GROUP COMPANIES :







COPYRIGHT: THESE DESIGNS, DETAILS AND/OR SPECIFICATIONS AND THE COPYRIGHT THEREIN, REMAIN THE PROPERTY OF INSITE FACADES LTD.

DISCLAIMER: THESE DETAILS ARE PROVIDED FOR INDICATIVE PURPOSES ONLY. CONSTRUCTION/SYSTEM DETAILS CAN VARY DEPENDING ON PROJECT SPECIFIC SPECIFICATION AND ENGINEERING REQUIREMENTS. THE DESIGNER IS RESPONSIBLE FOR RESURRING DETAILS SATIETS VALL NEW ZEALAND BUILDING CODE CLAUSES. THE DESIGNER IS RESPONSIBLE FOR RESURING BUILDING WARDS. FIRESTOPS AND INSULATION/SPECIFICATION COMPLY WITH MANUFACTURERS RECOMMENDATIONS AND NAZE REGULATIONS. EFERT OF INSITE WESSIFE FOR FULL TERMS AND CONDITIONS.

	* SOLID SHEET OPTIONS		
•	SOLID ALUMINIUM		
•	ALUCOLUX®		
•	PERFORATED ALUMINIUM		
•	STAINLESS STEEL		
•	COPPER		
•	SOLID ZINC		

Cladding Type:

ENCLAD™ SOLID SHEET *

Support System:

ENCLAD™ EN04 - HOOK ON SECRET FIXED

Detail Description : SCHEMATIC

 Scale @ A3 : 1:5
 Rev. : NOV 2022

 System # :
 Detail # :

 SS-EN04-HOP-SF2
 02

ENCLAD™ RAINSCREEN SYSTEMS



101 STATION ROAD, PENROSE, AUCKLAND 1061 NEW ZEALAND







COPYRIGHT : THESE DESIGNS, DETAILS AND/OR SPECIFICATIONS AND THE COPYRIGHT THEREIN, REMAII OF INSITE FACADES LTD.

DISCLAIMER: THESE DETAILS ARE PROVIDED FOR INDICATIVE PURPOSES ONLY. CONSTRUCTION/SYSTEM DETAILS CAN VARY DEPENDING ON PROJECT SPECIFIC SPECIFICATION AND ENGINEERING REQUIREMENTS. THE DESIGNER IS RESPONSIBLE FOR RESURRING DETAILS SATIETS VALL NEW ZEALAND BUILDING CODE CLAUSES. THE DESIGNER IS RESPONSIBLE FOR RESURING BUILDING WARDS. FIRESTOPS AND INSULATION/SPECIFICATION COMPLY WITH MANUFACTURERS RECOMMENDATIONS AND NAZE REGULATIONS. EFERT OF INSITE WESSIFE FOR FULL TERMS AND CONDITIONS.

	LEGEND
А	ENCLAD TM SOLID SHEET *
В	53mm - 69mm NOMINAL VENTILATION ZONE (AIR GAP)
С	** 119mm SYSTEM CAVITY TO ACCOMMODATE 50mm THICK INSULATION
D	** 50mm INSULATION (OPTION BY INSITE) FIRE STOP (OPTION BY INSITE)
**	OTHER OPTIONS AVAILABLE (PROJECT SPECIFIC) 128mm SYSTEM CAVITY FOR 75mm THICK INSULATION 153mm SYSTEM CAVITY FOR 100mm THICK INSULATION
	PARTS LIST
1	ENCLAD™ FOLDED ALUMINIUM PANEL
2	ENCLAD EN01 ALUMINIUM HELPING HAND BRACKET
3	ENCLAD EN01 ALUMINIUM CHANNEL PROFILE
4	ENCLAD FIXING FOR HOOK (STAINLESS STEEL)
5	ENCLAD BRACKET TO RAIL FIXING (STAINLESS STEEL)
6	ENCLAD HOST STRUCTURAL FIXING (STAINLESS STEEL)
7	ENCLAD THERMAL ISOLATION PAD
8	CAVITY INSULATION (OPTION BY INSITE)
9	BUILDING WRAP / MEMBRANE (OPTION BY INSITE)
10	RIGID AIR BARRIER / SHEATHING BOARD (OPTION BY INSITE)
11	WALL INSULATION (BY OTHERS)
12	PLASTER BOARD (BY OTHERS)
\neg	
\top	
	* SOLID SHEET OPTIONS
•	SOLID ALUMINIUM
•	ALUCOLUX®
•	PERFORATED ALUMINIUM
•	STAINLESS STEEL
•	COPPER
•	SOLID ZINC

Cladding Type:

ENCLAD™ SOLID SHEET *

Support System:

ENCLAD™ EN04 - HOOK ON SECRET FIXED

Detail Description:

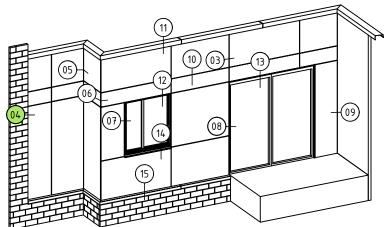
VERTICAL PANEL JOINT DETAIL(PLAN VIEW)

Scale @ A3 : 1:2	Rev.: NOV 2022
System #:	Detail #:
SS-EN04-HOP-SF2	03

ENCLAD™ RAINSCREEN SYSTEMS



101 STATION ROAD, PENROSE, AUCKLAND 1061 NEW ZEALAND



04 BRICKWALL ABUTMENT DETAIL ENCLADTM SOLID SHEET *

PART OF THE THERMOSASH GROUP COMPANIES :







COPYRIGHT: THESE DESIGNS, DETAILS AND/OR SPECIFICATIONS AND THE COPYRIGHT THEREIN, REMAIN THE PROPERTY OF INSTITE FACADES LTD.

DISCLAIMER: THESE DETAILS ARE PROVIDED FOR INDICATIVE PURPOSES ONLY. CONSTRUCTION/SYSTEM DETAILS CAN VARY DEPENDING ON PROJECT SPECIFIC SPECIFICATION AND ENGINEERING REQUIREMENTS. THE DESIGNER IS RESPONSIBLE FOR RESURRING DETAILS SATISTY ALL NEW ZELANDA BUILLIONG CODE CLAUSES. THE DESIGNER IS RESPONSIBLE FOR RESURRING BUILLIONG WARPS, FIRESTOPS AND INSULATION/SPECIFICATION COMPLY WITH MANUFACTURERS RECOMMENDATIONS AND NEZE REGULATIONS REPER TO INSTRUME WESTER FOR PULL TERMS AND CONDITIONS.

LEGEND		
А	ENCLAD TM SOLID SHEET *	
В	B 53mm - 69mm NOMINAL VENTILATION ZONE (AIR GAP)	
С	C ** 119mm SYSTEM CAVITY TO ACCOMMODATE 50mm THICK INSULATION	
D	** 50mm INSULATION (OPTION BY INSITE) FIRE STOP (OPTION BY INSITE)	
**	OTHER OPTIONS AVAILABLE (PROJECT SPECIFIC) 128mm SYSTEM CAVITY FOR 75mm THICK INSULATION 153mm SYSTEM CAVITY FOR 100mm THICK INSULATION	
	PARTS LIST	
1	ENCLAD TM FOLDED ALUMINIUM PANEL	
2	ENCLAD EN01 ALUMINIUM HELPING HAND BRACKET	
3	ENCLAD EN01 ALUMINIUM CHANNEL PROFILE	
4	ENCLAD FIXING FOR HOOK (STAINLESS STEEL)	
5	ENCLAD BRACKET TO RAIL FIXING (STAINLESS STEEL)	
6	6 ENCLAD HOST STRUCTURAL FIXING (STAINLESS STEEL)	
7	7 ENCLAD THERMAL ISOLATION PAD	
8	8 CAVITY INSULATION (OPTION BY INSITE)	
9	BUILDING WRAP / MEMBRANE (OPTION BY INSITE)	
10	RIGID AIR BARRIER / SHEATHING BOARD (OPTION BY INSITE)	
11	WALL INSULATION (BY OTHERS)	
12	12 PLASTER BOARD (BY OTHERS)	
	* SOLID SHEET OPTIONS	
•	SOLID ALUMINIUM	
•	ALUCOLUX®	
•	PERFORATED ALUMINIUM	
•	STAINLESS STEEL	
•	COPPER	
•	SOLID ZINC	

Cladding Type:

ENCLAD™ SOLID SHEET *

Support System:

ENCLAD™ EN04 - HOOK ON SECRET FIXED

Detail Description:

BRICKWALL ABUTMENT DETAIL(PLAN VIEW)

 Scale @ A3 : 1:2
 Rev. : NOV 2022

 System # :
 Detail # :

 SS-EN04-HOP-SF2
 04

ENCLAD™ RAINSCREEN SYSTEMS



101 STATION ROAD, PENROSE, AUCKLAND 1061 NEW ZEALAND







COPYRIGHT : THESE DESIGNS, DETAILS AND/OR SPECIFICATIONS AND THE COPYRIGHT THEREIN, REMAIN THE PRO OF INSITE FACADES LTD.

DISCLAIMER: THESE DETAILS ARE PROVIDED FOR INDICATIVE PURPOSES ONLY. CONSTRUCTION/SYSTEM DETAILS CAN VARY DEPENDING ON PROJECT SPECIFIC SPECIFICATION AND ENGINEERING REQUIREMENTS. THE DESIGNER IS RESPONSIBLE FOR RESURRING DETAILS SATISTY ALL NEW ZELANDA BUILLIONG CODE CLAUSES. THE DESIGNER IS RESPONSIBLE FOR RESURRING BUILLIONG WARPS, FIRESTOPS AND INSULATION/SPECIFICATION COMPLY WITH MANUFACTURERS RECOMMENDATIONS AND NEZE REGULATIONS REPER TO INSTRUME WESTER FOR PULL TERMS AND CONDITIONS.

LEGEND		
А	ENCLAD™ SOLID SHEET *	
В	53mm - 69mm NOMINAL VENTILATION ZONE (AIR GAP)	
С	** 119mm SYSTEM CAVITY TO ACCOMMODATE 50mm THICK INSULATION	
D	** 50mm INSULATION (OPTION BY INSITE) FIRE STOP (OPTION BY INSITE)	
**	OTHER OPTIONS AVAILABLE (PROJECT SPECIFIC) 128mm SYSTEM CAVITY FOR 75mm THICK INSULATION 153mm SYSTEM CAVITY FOR 100mm THICK INSULATION	
•	PARTS LIST	
1	ENCLAD™ FOLDED ALUMINIUM PANEL	
2	ENCLAD EN01 ALUMINIUM HELPING HAND BRACKET	
3	ENCLAD EN01 ALUMINIUM CHANNEL PROFILE	
4	ENCLAD FIXING FOR HOOK (STAINLESS STEEL)	
5	ENCLAD BRACKET TO RAIL FIXING (STAINLESS STEEL)	
6	ENCLAD HOST STRUCTURAL FIXING (STAINLESS STEEL)	
7	ENCLAD THERMAL ISOLATION PAD	
8	CAVITY INSULATION (OPTION BY INSITE)	
9	BUILDING WRAP / MEMBRANE (OPTION BY INSITE)	
10	RIGID AIR BARRIER / SHEATHING BOARD (OPTION BY INSITE)	
11	WALL INSULATION (BY OTHERS)	
12	PLASTER BOARD (BY OTHERS)	
	* SOLID SHEET OPTIONS	
•	SOLID ALUMINIUM	
•	ALUCOLUX®	
•	PERFORATED ALUMINIUM	
STAINLESS STEEL		
•	COPPER	
•	SOLID ZINC	

Cladding Type:

ENCLAD™ SOLID SHEET *

Support System:

ENCLAD™ EN04 - HOOK ON SECRET FIXED

Detail Description:

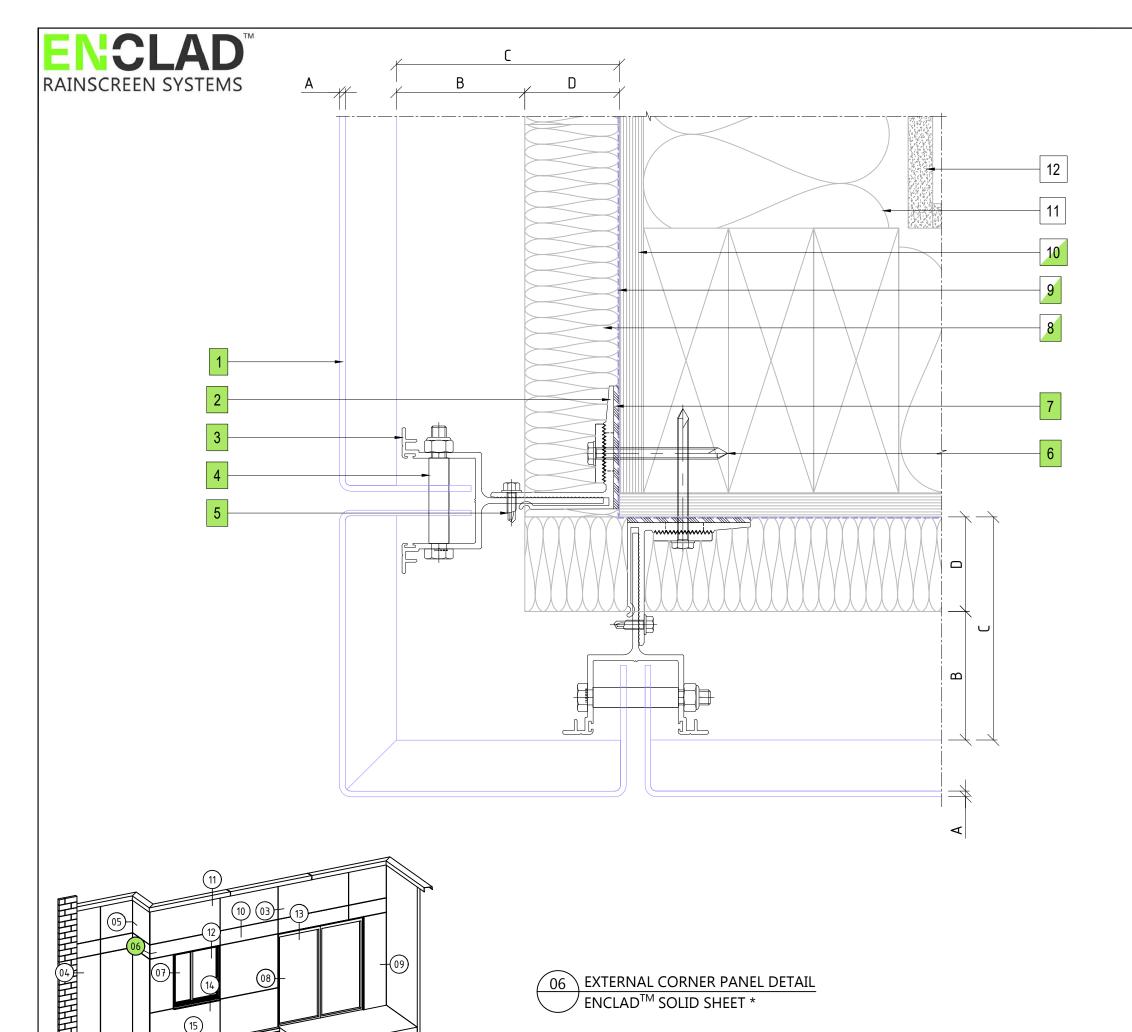
INTERNAL CORNER PANEL DETAIL(PLAN VIEW)

Scale @ A3 : 1:2.5	Rev.: NOV 2022
System #:	Detail # :
SS-EN04-HOP-SF2	05

ENCLAD™ RAINSCREEN SYSTEMS



101 STATION ROAD, PENROSE, AUCKLAND 1061 NEW ZEALAND









COPYRIGHT : THESE DESIGNS, DETAILS AND/OR SPECIFICATIONS AND THE COPYRIGHT THEREIN, REMAIN THE PROPERT DE INSITE FACADES LTD

DISCLAIMER: THESE DETAILS ARE PROVIDED FOR INDICATIVE PURPOSES ONLY. CONSTRUCTION/SYSTEM DETAILS CAN VARY DEPENDING ON PROJECT SPECIFIC SPECIFICATION AND DESIGNERING REQUIREMENTS. THE DESIGNER IS RESPONSIBLE FOR RENSURING DETAILS SATISTY ALL NEW ZEALAND BUILDING CODE CLAUSES. THE DESIGNER IS RESPONSIBLE FOR RENSURING BUILDING WARDS. STRESTOPS AND INSULATION/SPECIFICATION COMPLY WITH MANUFACTURERS RECOMMENDATIONS AND NAZE REGULATIONS. REFER TO INSITE WESSITE FOR PULL TERMS AND CONDITIONS.

LEGEND			
A ENCLAD TM SOLID SHEET *			
B 53mm - 69mm NOMINAL VENTILATION ZONE (AIR GAP)			
C ** 119mm SYSTEM CAVITY TO ACCOMMODATE 50mm THICK INSULATION			
D	** 50mm INSULATION (OPTION BY INSITE) FIRE STOP (OPTION BY INSITE)		
**	OTHER OPTIONS AVAILABLE (PROJECT SPECIFIC) ** 128mm SYSTEM CAVITY FOR 75mm THICK INSULATION 153mm SYSTEM CAVITY FOR 100mm THICK INSULATION		
	PARTS LIST		
1	ENCLAD TM FOLDED ALUMINIUM PANEL		
2	ENCLAD EN01 ALUMINIUM HELPING HAND BRACKET		
3	ENCLAD EN01 ALUMINIUM CHANNEL PROFILE		
4	ENCLAD FIXING FOR HOOK (STAINLESS STEEL)		
5	ENCLAD BRACKET TO RAIL FIXING (STAINLESS STEEL)		
6	ENCLAD HOST STRUCTURAL FIXING (STAINLESS STEEL)		
7	ENCLAD THERMAL ISOLATION PAD		
8	CAVITY INSULATION (OPTION BY INSITE)		
9	BUILDING WRAP / MEMBRANE (OPTION BY INSITE)		
10	RIGID AIR BARRIER / SHEATHING BOARD (OPTION BY INSITE)		
11 WALL INSULATION (BY OTHERS)			
12 PLASTER BOARD (BY OTHERS)			
	+ COLID CULTET OPTIONS		
* SOLID SHEET OPTIONS			
•	SOLID ALUMINIUM		
•	ALUCOLUX®		
•	PERFORATED ALUMINIUM		
•	STAINLESS STEEL		
•	COPPER		
•	SOLID ZINC		

Cladding Type:

ENCLAD™ SOLID SHEET *

Support System:

ENCLAD™ EN04 - HOOK ON SECRET FIXED

Detail Description:

EXTERNAL CORNER PANEL DETAIL(PLAN VIEW)

Scale @ A3: 1:2	Rev.: NOV 2022
System # :	Detail # :
SS-EN04-HOP-SF2	06

ENCLAD™ RAINSCREEN SYSTEMS



101 STATION ROAD, PENROSE, AUCKLAND 1061 NEW ZEALAND







YRIGHT: THESE DESIGNS, DETAILS AND/OR SPECIFICATIONS AND THE

DISCLAIMER: THESE DETAILS ARE PROVIDED FOR INDICATIVE PURPOSES ONLY. CONSTRUCTION/SYSTEM DETAILS CAN VARY DEPENDING ON PROJECT SPECIFIC SPECIFICATION AND ENGINEERING REQUIREMENTS. THE DESIGNER IS RESPONSIBLE FOR RESURRING DETAILS SATISTY ALL NEW ZELANDA BUILLIONG CODE CLAUSES. THE DESIGNER IS RESPONSIBLE FOR RESURRING BUILLIONG WARPS, FIRESTOPS AND INSULATION/SPECIFICATION COMPLY WITH MANUFACTURERS RECOMMENDATIONS AND NEZE REGULATIONS REPER TO INSTRUME WESTER FOR PULL TERMS AND CONDITIONS.

	LEGEND
А	ENCLAD TM SOLID SHEET *
В	53mm - 69mm NOMINAL VENTILATION ZONE (AIR GAP)
С	** 119mm SYSTEM CAVITY TO ACCOMMODATE 50mm THICK INSULATION
D	** 50mm INSULATION (OPTION BY INSITE) FIRE STOP (OPTION BY INSITE)
**	OTHER OPTIONS AVAILABLE (PROJECT SPECIFIC) 128mm SYSTEM CAVITY FOR 75mm THICK INSULATION 153mm SYSTEM CAVITY FOR 100mm THICK INSULATION
	PARTS LIST
1	ENCLAD™ FOLDED ALUMINIUM PANEL
2	ENCLAD EN01 ALUMINIUM HELPING HAND BRACKET
3	ENCLAD EN01 ALUMINIUM CHANNEL PROFILE
4	ENCLAD FIXING FOR HOOK (STAINLESS STEEL)
5	ENCLAD BRACKET TO RAIL FIXING (STAINLESS STEEL)
6	ENCLAD HOST STRUCTURAL FIXING (STAINLESS STEEL)
7	ENCLAD THERMAL ISOLATION PAD
8	ENCLAD ALUMINIUM CLOSURE
9	CAVITY INSULATION (OPTION BY INSITE)
10	BUILDING WRAP / MEMBRANE (OPTION BY INSITE)
11	RIGID AIR BARRIER / SHEATHING BOARD (OPTION BY INSITE)
12	ALUMINIUM DOORS, WINDOWS & REVEALS (OPTION BY INSITE)
13	WALL INSULATION (BY OTHERS)
14	PLASTER BOARD (BY OTHERS)
	* SOLID SHEET OPTIONS
•	SOLID ALUMINIUM
•	ALUCOLUX®
•	PERFORATED ALUMINIUM
•	STAINLESS STEEL
•	COPPER
•	SOLID ZINC

Cladding Type:

ENCLAD™ SOLID SHEET *

Support System:

ENCLAD™ EN04 - HOOK ON SECRET FIXED

Detail Description: WINDOW JAMB DETAIL(PLAN VIEW)

 Scale @ A3 : 1:2
 Rev. : NOV 2022

 System # :
 Detail # :

ENCLAD™ RAINSCREEN SYSTEMS



SS-EN04-HOP-SF2

101 STATION ROAD, PENROSE, AUCKLAND 1061 NEW ZEALAND







PYRIGHT: THESE DESIGNS, DETAILS AND/OR SPECIFICATIONS AND THE COPYRIGHT

DISCLAIMER: THESE DETAILS ARE PROVIDED FOR INDICATIVE PURPOSES ONLY. CONSTRUCTION/SYSTEM DETAILS CAN VARY DEPENDING ON PROJECT SPECIFIC SPECIFICATION AND DESIGNERING REQUIREMENTS. THE DESIGNER IS RESPONSIBLE FOR RENSURING DETAILS SATISTY ALL NEW ZEALAND BUILDING CODE CLAUSES. THE DESIGNER IS RESPONSIBLE FOR RENSURING BUILDING WARDS. STRESTOPS AND INSULATION/SPECIFICATION COMPLY WITH MANUFACTURERS RECOMMENDATIONS AND NAZE REGULATIONS. REFER TO INSITE WESSITE FOR PULL TERMS AND CONDITIONS.

	LEGEND
А	ENCLAD TM SOLID SHEET *
В	53mm - 69mm NOMINAL VENTILATION ZONE (AIR GAP)
С	** 119mm SYSTEM CAVITY TO ACCOMMODATE 50mm THICK INSULATION
D	** 50mm INSULATION (OPTION BY INSITE) FIRE STOP (OPTION BY INSITE)
**	OTHER OPTIONS AVAILABLE (PROJECT SPECIFIC) 128mm SYSTEM CAVITY FOR 75mm THICK INSULATION 153mm SYSTEM CAVITY FOR 100mm THICK INSULATION
	PARTS LIST
1	ENCLAD TM FOLDED ALUMINIUM PANEL
2	ENCLAD EN01 ALUMINIUM HELPING HAND BRACKET
3	ENCLAD EN01 ALUMINIUM CHANNEL PROFILE
4	ENCLAD FIXING FOR HOOK (STAINLESS STEEL)
5	ENCLAD BRACKET TO RAIL FIXING (STAINLESS STEEL)
6	ENCLAD HOST STRUCTURAL FIXING (STAINLESS STEEL)
7	ENCLAD THERMAL ISOLATION PAD
8	ENCLAD ALUMINIUM CLOSURE
9	CAVITY INSULATION (OPTION BY INSITE)
10	BUILDING WRAP / MEMBRANE (OPTION BY INSITE)
11	RIGID AIR BARRIER / SHEATHING BOARD (OPTION BY INSITE)
12	ALUMINIUM DOORS, WINDOWS & REVEALS (OPTION BY INSITE)
13	WALL INSULATION (BY OTHERS)
14	PLASTER BOARD (BY OTHERS)
	* SOLID SHEET OPTIONS
•	SOLID ALUMINIUM
•	ALUCOLUX®
•	PERFORATED ALUMINIUM
•	STAINLESS STEEL
•	COPPER
•	SOLID ZINC

Cladding Type:

ENCLAD™ SOLID SHEET *

Support System:

ENCLAD™ EN04 - HOOK ON SECRET FIXED

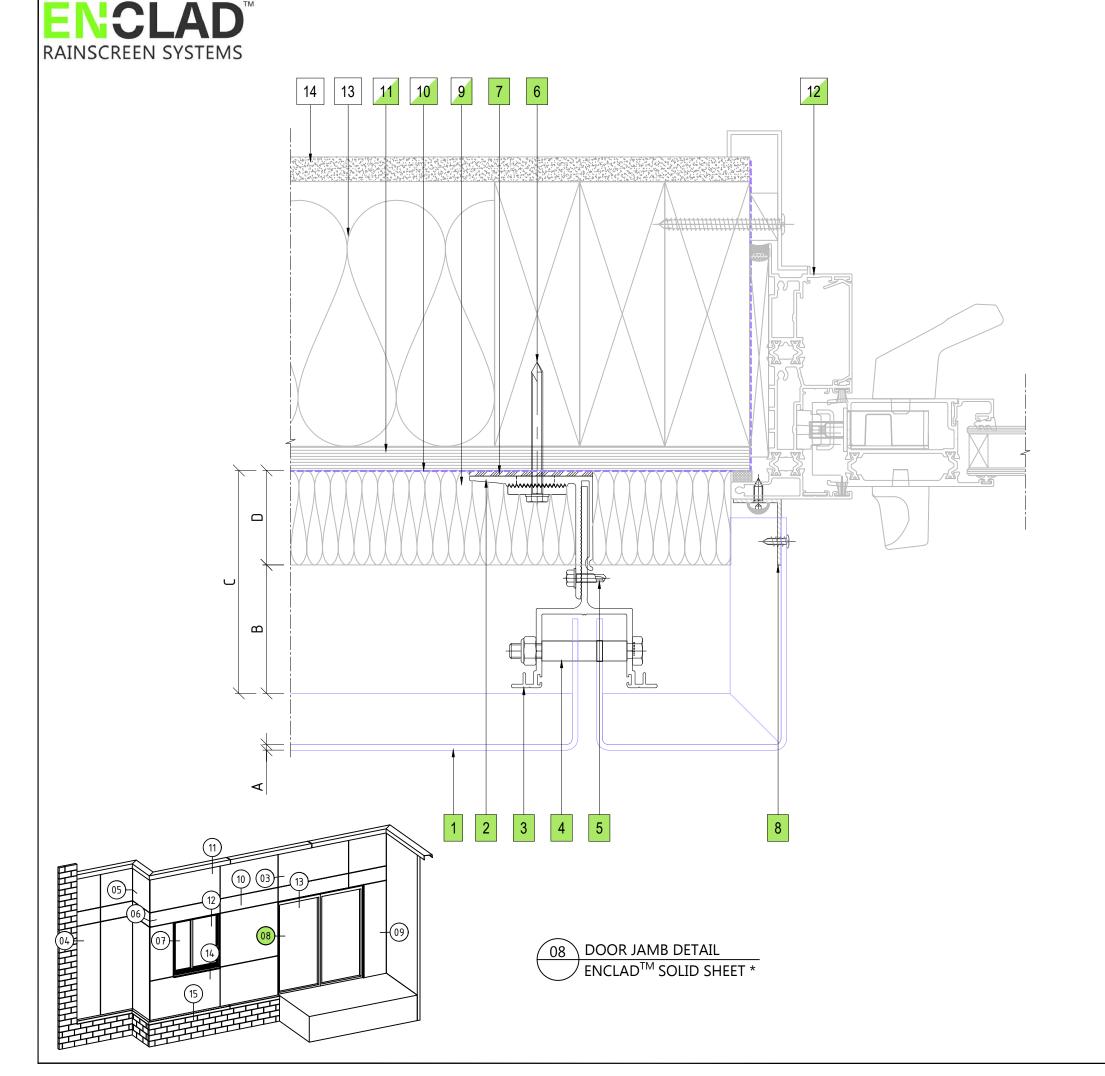
Detail Description:
DOOR JAMB DETAIL(PLAN VIEW)

Scale @ A3 : 1:2	Rev.: NOV 2022
System #:	Detail # :
SS-EN04-HOP-SF2	08

ENCLAD™ RAINSCREEN SYSTEMS



101 STATION ROAD, PENROSE, AUCKLAND 1061 NEW ZEALAND









PYRIGHT: THESE DESIGNS, DETAILS AND/OR SPECIFICATIONS AND THE COPYRIGH INSITE FACADES LTD.

DISCLAIMER: THESE DETAILS ARE PROVIDED FOR INDICATIVE PURPOSES ONLY. CONSTRUCTION/SYSTEM DETAILS CAN VARY DEPENDING ON PROJECT SPECIFIC SPECIFICATION AND ENGINEERING REQUIREMENTS. THE DESIGNER IS RESPONSIBLE FOR RESURRING DETAILS SATISTY ALL NEW ZELANDA BUILLIONG CODE CLAUSES. THE DESIGNER IS RESPONSIBLE FOR RESURRING BUILLIONG WARPS, FIRESTOPS AND INSULATION/SPECIFICATION COMPLY WITH MANUFACTURERS RECOMMENDATIONS AND NEZE REGULATIONS REPER TO INSTRUME WESTER FOR PULL TERMS AND CONDITIONS.

	LEGEND
Α	ENCLAD™ SOLID SHEET *
В	53mm - 69mm NOMINAL VENTILATION ZONE (AIR GAP)
С	** 119mm SYSTEM CAVITY TO ACCOMMODATE 50mm THICK INSULATION
D	** 50mm INSULATION (OPTION BY INSITE) FIRE STOP (OPTION BY INSITE)
**	OTHER OPTIONS AVAILABLE (PROJECT SPECIFIC) 128mm SYSTEM CAVITY FOR 75mm THICK INSULATION 153mm SYSTEM CAVITY FOR 100mm THICK INSULATION
	PARTS LIST
1	ENCLAD™ FOLDED ALUMINIUM PANEL
2	ENCLAD EN01 ALUMINIUM HELPING HAND BRACKET
3	ENCLAD EN01 ALUMINIUM CHANNEL PROFILE
4	ENCLAD FIXING FOR HOOK (STAINLESS STEEL)
5	ENCLAD BRACKET TO RAIL FIXING (STAINLESS STEEL)
6	ENCLAD HOST STRUCTURAL FIXING (STAINLESS STEEL)
7	ENCLAD THERMAL ISOLATION PAD
8	CAVITY INSULATION (OPTION BY INSITE)
9	BUILDING WRAP / MEMBRANE (OPTION BY INSITE)
10	RIGID AIR BARRIER / SHEATHING BOARD (OPTION BY INSITE)
11	WALL INSULATION (BY OTHERS)
12	PLASTER BOARD (BY OTHERS)
	* SOLID SHEET OPTIONS
•	SOLID ALUMINIUM
•	ALUCOLUX®
•	PERFORATED ALUMINIUM
•	STAINLESS STEEL
•	COPPER
•	SOLID ZINC

Cladding Type:

ENCLAD™ SOLID SHEET *

Support System:

ENCLAD™ EN04 - HOOK ON SECRET FIXED

Detail Description:

CONCRETE WALL ABUTMENT DETAIL(PLAN VIEW)

Scale @ A3: 1:2	Rev.: NOV 2022
System #:	Detail # :
SS-EN04-HOP-SF2	09

ENCLAD™ RAINSCREEN SYSTEMS



101 STATION ROAD, PENROSE, AUCKLAND 1061 NEW ZEALAND





COPYRIGHT: THESE DESIGNS, DETAILS AND/OR SPECIFICATIONS AND THE COPYRIGHT THEREIN, REMAIN THE PROPERTY OF INSITE FACADES LTD.

DISCLAIMER: THESE DETAILS ARE PROVIDED FOR INDICATIVE PURPOSES ONLY. CONSTRUCTION/SYSTEM DETAILS CAN VARY DEPENDING ON PROJECT SPECIFIC SPECIFICATION AND ENGINEERING REQUIREMENTS. THE DESIGNER IS RESPONSIBLE FOR RESURRING DETAILS SATIESY ALL NEW ZEALAND BUILDING CODE CLAUSES. THE DESIGNER IS RESPONSIBLE FOR RESURING BUILDING WARDS. STRESTOPS AND INSULATION/SPECIFICATION COMPLY WITH MANUFACTURES RECOMMENDATIONS AND NAZE REQUIATIONS. STREET OF INSITE WESTER FOR FOR FULL TERMS AND CONDITIONS.

	LEGEND
А	ENCLAD TM SOLID SHEET *
В	53mm - 69mm NOMINAL VENTILATION ZONE (AIR GAP)
С	** 119mm SYSTEM CAVITY TO ACCOMMODATE 50mm THICK INSULATION
D	** 50mm INSULATION (OPTION BY INSITE) FIRE STOP (OPTION BY INSITE)
**	OTHER OPTIONS AVAILABLE (PROJECT SPECIFIC) 128mm SYSTEM CAVITY FOR 75mm THICK INSULATION 153mm SYSTEM CAVITY FOR 100mm THICK INSULATION
	PARTS LIST
1	ENCLAD [™] FOLDED ALUMINIUM PANEL
2	ENCLAD EN01 ALUMINIUM HELPING HAND BRACKET
3	ENCLAD EN01 ALUMINIUM CHANNEL PROFILE
4	ENCLAD FIXING FOR HOOK (STAINLESS STEEL)
5	ENCLAD BRACKET TO RAIL FIXING (STAINLESS STEEL)
6	ENCLAD HOST STRUCTURAL FIXING (STAINLESS STEEL)
7	ENCLAD THERMAL ISOLATION PAD
8	ENCLAD FIXING FOR PANEL (STAINLESS STEEL)
9	CAVITY INSULATION (OPTION BY INSITE)
10	BUILDING WRAP / MEMBRANE (OPTION BY INSITE)
11	RIGID AIR BARRIER / SHEATHING BOARD (OPTION BY INSITE)
12	WALL INSULATION (BY OTHERS)
13	PLASTER BOARD (BY OTHERS)
	* SOLID SHEET OPTIONS
•	SOLID ALUMINIUM
•	ALUCOLUX®
•	PERFORATED ALUMINIUM
•	STAINLESS STEEL
•	COPPER
•	SOLID ZINC

Cladding Type:

ENCLAD™ SOLID SHEET *

Support System:

ENCLAD™ EN04 - HOOK ON SECRET FIXED

Detail Description:

HORIZONTAL PANEL JOINT DETAIL(SECTION VIEW)

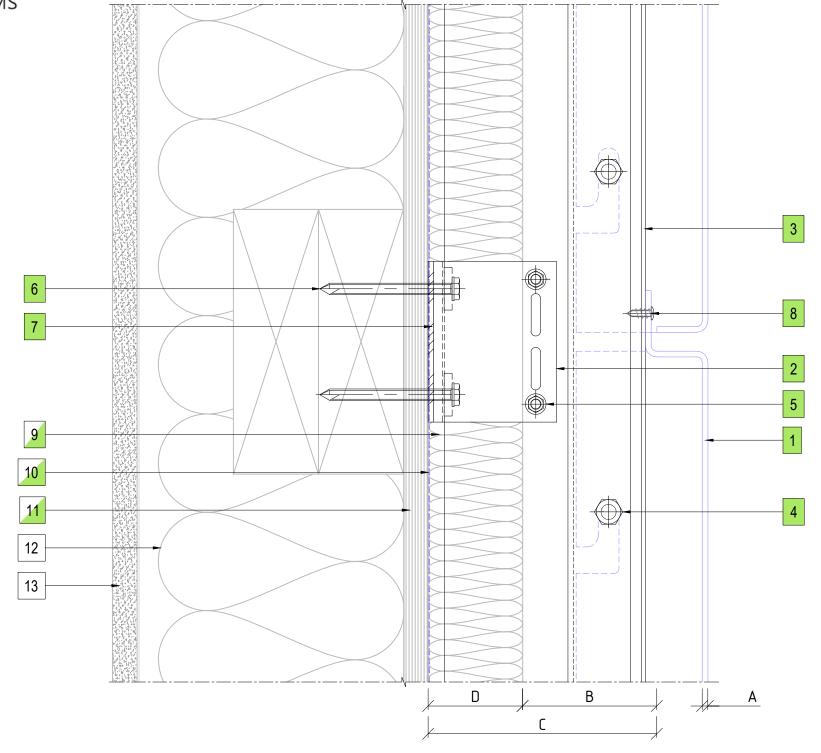
Scale @ A3: 1:2	Rev.: NOV 2022	
System #:	Detail # :	
SS-EN04-HOP-SF2	10	

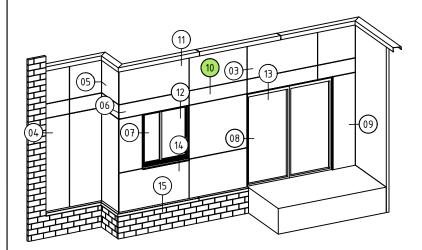
ENCLAD™ RAINSCREEN SYSTEMS



101 STATION ROAD, PENROSE, AUCKLAND 1061 NEW ZEALAND

P: +64 9 307 1529 www.insitefacades.co.nz





10 HORIZONTAL PANEL JOINT DETAIL ENCLADTM SOLID SHEET *







COPYRIGHT: THESE DESIGNS, DETAILS AND/OR SPECIFICATIONS AND THE COPYRIGHT THEREIN, REMAIN THE PROPERTY OF INSITE FACADES LTD.

DISCLAIMER: THESE DETAILS ARE PROVIDED FOR INDICATIVE PURPOSES ONLY. CONSTRUCTION/SYSTEM DETAILS CAN VARY DEPENDING ON PROJECT SPECIFIC SPECIFICATION AND ENGINEERING REQUIREMENTS. THE DESIGNER IS RESPONSIBLE FOR RESURRING DETAILS SATISTY ALL NEW ZELANDA BUILLIONG CODE CLAUSES. THE DESIGNER IS RESPONSIBLE FOR RESURRING BUILLIONG WARPS, FIRESTOPS AND INSULATION/SPECIFICATION COMPLY WITH MANUFACTURERS RECOMMENDATIONS AND NEZE REGULATIONS REPER TO INSTRUME WESTER FOR PULL TERMS AND CONDITIONS.

	LEGEND
А	ENCLAD [™] SOLID SHEET *
В	53mm - 69mm NOMINAL VENTILATION ZONE (AIR GAP)
С	** 119mm SYSTEM CAVITY TO ACCOMMODATE 50mm THICK INSULATION
D	** 50mm INSULATION (OPTION BY INSITE) FIRE STOP (OPTION BY INSITE)
**	OTHER OPTIONS AVAILABLE (PROJECT SPECIFIC) 128mm SYSTEM CAVITY FOR 75mm THICK INSULATION 153mm SYSTEM CAVITY FOR 100mm THICK INSULATION
•	PARTS LIST
1	ENCLAD TM FOLDED ALUMINIUM PANEL
2	ENCLAD EN01 ALUMINIUM HELPING HAND BRACKET
3	ENCLAD EN01 ALUMINIUM CHANNEL PROFILE
4	ENCLAD FIXING FOR HOOK (STAINLESS STEEL)
5	ENCLAD BRACKET TO RAIL FIXING (STAINLESS STEEL)
6	ENCLAD HOST STRUCTURAL FIXING (STAINLESS STEEL)
7	ENCLAD THERMAL ISOLATION PAD
8	ENCLAD ALUMINIUM FLASHING
9	ENCLAD ALUMINIUM BRACKET
10	CAVITY INSULATION (OPTION BY INSITE)
11	BUILDING WRAP / MEMBRANE (OPTION BY INSITE)
12	RIGID AIR BARRIER / SHEATHING BOARD (OPTION BY INSITE)
13	WALL INSULATION (BY OTHERS)
14	PLASTER BOARD (BY OTHERS)
	* SOLID SHEET OPTIONS
•	SOLID ALUMINIUM
•	ALUCOLUX®
•	PERFORATED ALUMINIUM
•	STAINLESS STEEL
•	COPPER
•	SOLID ZINC

Cladding Type:

ENCLAD™ SOLID SHEET *

Support System:

ENCLAD™ EN04 - HOOK ON SECRET FIXED

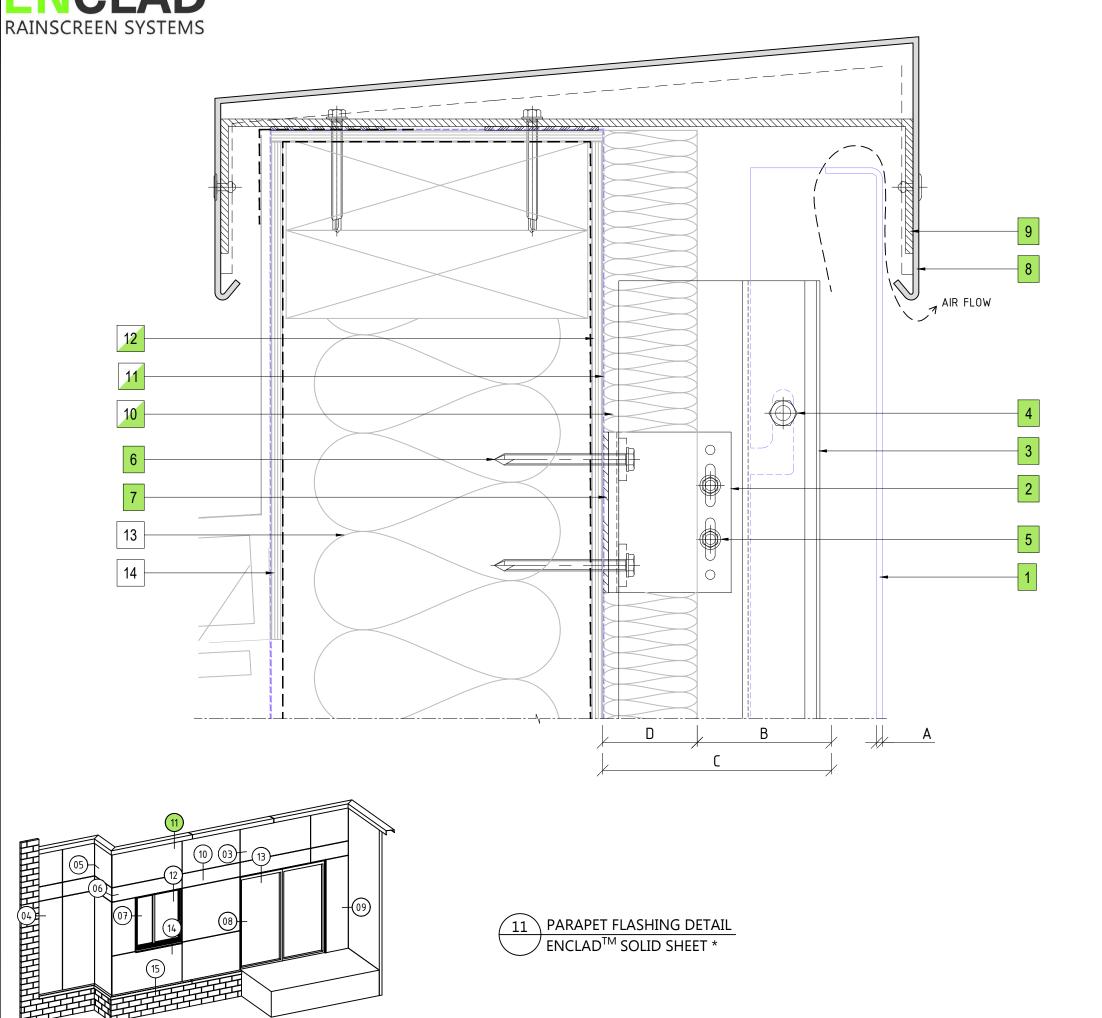
Detail Description:
PARAPET FLASHING DETAIL(SECTION VIEW)

Scale @ A3: 1:2 Rev.: NOV 2022 System #: Detail #: SS-EN04-HOP-SF2

ENCLAD™ RAINSCREEN SYSTEMS



101 STATION ROAD, PENROSE, AUCKLAND 1061 NEW ZEALAND









COPYRIGHT: THESE DESIGNS, DETAILS AND/OR SPECIFICATIONS AND THE COPYRIGHT THEREIN, REMAIN THE PROPERTY OF INSITE FACADES LTD.

DISCLAIMER: THESE DETAILS ARE PROVIDED FOR INDICATIVE PURPOSES ONLY. CONSTRUCTION/SYSTEM DETAILS CAN VARY DEPENDING ON PROJECT SPECIFIC SPECIFICATION AND ENGINEERING REQUIREMENTS. THE DESIGNER IS RESPONSIBLE FOR RESURRING DETAILS SATISTY ALL NEW ZELANDA BUILLIONG CODE CLAUSES. THE DESIGNER IS RESPONSIBLE FOR RESURRING BUILLIONG WARPS, FIRESTOPS AND INSULATION/SPECIFICATION COMPLY WITH MANUFACTURERS RECOMMENDATIONS AND NEZE REGULATIONS REPER TO INSTRUME WESTER FOR PULL TERMS AND CONDITIONS.

TALLE INC.	SECTIONS. NELEX TO MISSIE VESSIE FOR SEE FEMILIARING CONDITIONS.
	LEGEND
Α	ENCLAD [™] SOLID SHEET *
В	53mm - 69mm NOMINAL VENTILATION ZONE (AIR GAP)
С	** 119mm SYSTEM CAVITY TO ACCOMMODATE 50mm THICK INSULATION
D	** 50mm INSULATION (OPTION BY INSITE) FIRE STOP (OPTION BY INSITE)
**	OTHER OPTIONS AVAILABLE (PROJECT SPECIFIC) 128mm SYSTEM CAVITY FOR 75mm THICK INSULATION 153mm SYSTEM CAVITY FOR 100mm THICK INSULATION
	PARTS LIST
1	ENCLAD [™] FOLDED ALUMINIUM PANEL
2	ENCLAD EN01 ALUMINIUM HELPING HAND BRACKET
3	ENCLAD EN01 ALUMINIUM CHANNEL PROFILE
4	ENCLAD FIXING FOR HOOK (STAINLESS STEEL)
5	ENCLAD BRACKET TO RAIL FIXING (STAINLESS STEEL)
6	ENCLAD HOST STRUCTURAL FIXING (STAINLESS STEEL)
7	ENCLAD THERMAL ISOLATION PAD
8	ENCLAD ALUMINIUM FLASHING
9	ENCLAD ALUMINIUM CLOSURE
10	CAVITY INSULATION (OPTION BY INSITE)
11	BUILDING WRAP / MEMBRANE (OPTION BY INSITE)
12	RIGID AIR BARRIER / SHEATHING BOARD (OPTION BY INSITE)
13	ALUMINIUM DOORS, WINDOWS & REVEALS (OPTION BY INSITE)
14	WALL INSULATION (BY OTHERS)
15	PLASTER BOARD (BY OTHERS)
	* SOLID SHEET OPTIONS
•	SOLID ALUMINIUM
•	ALUCOLUX®
•	PERFORATED ALUMINIUM
•	STAINLESS STEEL
•	COPPER
•	SOLID ZINC
C LI	Programme Transport

Cladding Type:

ENCLAD™ SOLID SHEET *

Support System:

ENCLAD™ EN04 - HOOK ON SECRET FIXED

Detail Description:

WINDOW HEAD DETAIL(SECTION VIEW)

 Scale @ A3 : 1:2
 Rev. : NOV 2022

 System # :
 Detail # :

 SS-EN04-HOP-SF2
 12

ENCLAD™ RAINSCREEN SYSTEMS



101 STATION ROAD, PENROSE, AUCKLAND 1061 NEW ZEALAND



(09)

DOOR HEAD DETAIL

ENCLADTM SOLID SHEET *

PART OF THE THERMOSASH GROUP COMPANIES







COPYRIGHT: THESE DESIGNS, DETAILS AND/OR SPECIFICATIONS AND THE COPYRIGHT THEREIN, REMAIN THE PROI OF INSITE FACADES LTD.

DISCLAIMER: THESE DETAILS ARE PROVIDED FOR INDICATIVE PURPOSES ONLY. CONSTRUCTION/SYSTEM DETAILS CAN VARY DEPENDING ON PROJECT SPECIFIC SPECIFICATION AND ENGINEERING REQUIREMENTS. THE DESIGNER IS RESPONSIBLE FOR RESURING DETAILS SATISTY ALL NEW ZEALAND BUILDING CODE CLAUSES. THE DESIGNER IS RESPONSIBLE FOR RESURING BUILDING WARPS, FIRESTOPS AND INSULATION/SPECIFICATION COMPLY WITH MANUFACTURERS RECOMMENDATIONS AND NZEE REGULATIONS, REPER TO INSITE WESTER FOR PULL TERMS AND CONDITIONS.

	LEGEND
А	ENCLAD TM SOLID SHEET *
В	53mm - 69mm NOMINAL VENTILATION ZONE (AIR GAP)
С	** 119mm SYSTEM CAVITY TO ACCOMMODATE 50mm THICK INSULATION
D	** 50mm INSULATION (OPTION BY INSITE) FIRE STOP (OPTION BY INSITE)
**	OTHER OPTIONS AVAILABLE (PROJECT SPECIFIC) 128mm SYSTEM CAVITY FOR 75mm THICK INSULATION 153mm SYSTEM CAVITY FOR 100mm THICK INSULATION
	PARTS LIST
1	ENCLAD [™] FOLDED ALUMINIUM PANEL
2	ENCLAD EN01 ALUMINIUM HELPING HAND BRACKET
3	ENCLAD EN01 ALUMINIUM CHANNEL PROFILE
4	ENCLAD FIXING FOR HOOK (STAINLESS STEEL)
5	ENCLAD BRACKET TO RAIL FIXING (STAINLESS STEEL)
6	ENCLAD HOST STRUCTURAL FIXING (STAINLESS STEEL)
7	ENCLAD THERMAL ISOLATION PAD
8	ENCLAD ALUMINIUM FLASHING
9	ENCLAD ALUMINIUM CLOSURE
10	CAVITY INSULATION (OPTION BY INSITE)
11	BUILDING WRAP / MEMBRANE (OPTION BY INSITE)
12	RIGID AIR BARRIER / SHEATHING BOARD (OPTION BY INSITE)
13	ALUMINIUM DOORS, WINDOWS & REVEALS (OPTION BY INSITE)
14	WALL INSULATION (BY OTHERS)
15	PLASTER BOARD (BY OTHERS)
	* SOLID SHEET OPTIONS
•	SOLID ALUMINIUM
•	ALUCOLUX®
•	PERFORATED ALUMINIUM
•	STAINLESS STEEL
•	COPPER
•	SOLID ZINC

Cladding Type:

ENCLAD™ SOLID SHEET *

Support System:

ENCLAD™ EN04 - HOOK ON SECRET FIXED

Detail Description:

DOOR HEAD DETAIL(SECTION VIEW)

 Scale @ A3: 1:2
 Rev.: NOV 2022

 System #:
 Detail #:

 SS-EN04-HOP-SF2
 13

ENCLAD™ RAINSCREEN SYSTEMS



101 STATION ROAD, PENROSE, AUCKLAND 1061 NEW ZEALAND







COPYRIGHT: THESE DESIGNS, DETAILS AND/OR SPECIFICATIONS AND THE COPYRIGHT THEREIN, REMAIN THE PROPERTY OF INSITE FACADES LTD.

DISCLAIMER: THESE DETAILS ARE PROVIDED FOR INDICATIVE PURPOSES ONLY. CONSTRUCTION/SYSTEM DETAILS CAN VARY DEPENDING ON PROJECT SPECIFIC SPECIFICATION AND ENGINEERING REQUIREMENTS. THE DESIGNER IS RESPONSIBLE FOR RESURING DETAILS SATISTY ALL NEW ZEALAND BUILDING CODE CALUSES. THE DESIGNER IS RESPONSIBLE FOR RESURING BUILDING WARPS, FIRESTOPS AND INSULATION/SPECIFICATION COMPLY WITH MANUFACTURERS RECOMMENDATIONS AND NAZE REQUIATIONS. FERET OF INSITE WESSIFE FOR FULL TERMS AND CONDITIONS.

	LEGEND
Α	ENCLAD™ SOLID SHEET *
В	53mm - 69mm NOMINAL VENTILATION ZONE (AIR GAP)
С	** 119mm SYSTEM CAVITY TO ACCOMMODATE 50mm THICK INSULATION
D	** 50mm INSULATION (OPTION BY INSITE) FIRE STOP (OPTION BY INSITE)
**	OTHER OPTIONS AVAILABLE (PROJECT SPECIFIC) 128mm SYSTEM CAVITY FOR 75mm THICK INSULATION 153mm SYSTEM CAVITY FOR 100mm THICK INSULATION
,	PARTS LIST
1	ENCLAD TM FOLDED ALUMINIUM PANEL
2	ENCLAD EN01 ALUMINIUM HELPING HAND BRACKET
3	ENCLAD EN01 ALUMINIUM CHANNEL PROFILE
4	ENCLAD FIXING FOR HOOK (STAINLESS STEEL)
5	ENCLAD BRACKET TO RAIL FIXING (STAINLESS STEEL)
6	ENCLAD HOST STRUCTURAL FIXING (STAINLESS STEEL)
7	ENCLAD THERMAL ISOLATION PAD
8	ENCLAD ALUMINIUM FLASHING
9	CAVITY INSULATION (OPTION BY INSITE)
10	BUILDING WRAP / MEMBRANE (OPTION BY INSITE)
11	RIGID AIR BARRIER / SHEATHING BOARD (OPTION BY INSITE)
12	ALUMINIUM DOORS, WINDOWS & REVEALS (OPTION BY INSITE)
13	WALL INSULATION (BY OTHERS)
14	PLASTER BOARD (BY OTHERS)
	* SOLID SHEET OPTIONS
•	SOLID ALUMINIUM
•	ALUCOLUX®
•	PERFORATED ALUMINIUM
•	STAINLESS STEEL
•	COPPER
•	SOLID ZINC

Cladding Type:

ENCLAD™ SOLID SHEET *

Support System:

ENCLAD™ EN04 - HOOK ON SECRET FIXED

Detail Description:

WINDOW SILL DETAIL(SECTION VIEW)

 Scale @ A3 : 1:2
 Rev. : NOV 2022

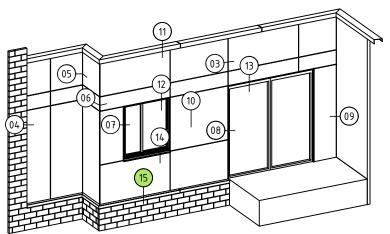
 System # :
 Detail # :

 SS-EN04-HOP-SF2
 14

ENCLAD™ RAINSCREEN SYSTEMS



101 STATION ROAD, PENROSE, AUCKLAND 1061 NEW ZEALAND



15 BRIXKWALL AT BASE DRIP DETAIL ENCLADTM SOLID SHEET *

PART OF THE THERMOSASH GROUP COMPANIES :







COPYRIGHT: THESE DESIGNS, DETAILS AND/OR SPECIFICATIONS AND THE COPYRIGHT THEREIN, REMAIN THE PROPERTY OF INSITE FACADES LTD.

DISCLAIMER: THESE DETAILS ARE PROVIDED FOR INDICATIVE PURPOSES ONLY. CONSTRUCTION/SYSTEM DETAILS CAN VARY DEPENDING ON PROJECT SPECIFIC SPECIFICATION AND ENGINEERING REQUIREMENTS. THE DESIGNER IS RESPONSIBLE FOR RESURING DETAILS SATISTY ALL NEW ZEALAND BUILDING CODE CLAUSES. THE DESIGNER IS RESPONSIBLE FOR RESURING BUILDING WARPS, FIRESTOPS AND INSULATION/SPECIFICATION COMPLY WITH MANUFACTURERS RECOMMENDATIONS AND NZEE REGULATIONS, REPER TO INSITE WESTER FOR PULL TERMS AND CONDITIONS.

	LEGEND	
А	ENCLAD TM SOLID SHEET *	
В	53mm - 69mm NOMINAL VENTILATION ZONE (AIR GAP)	
С	* 119mm SYSTEM CAVITY TO ACCOMMODATE 50mm THICK NSULATION	
D	** 50mm INSULATION (OPTION BY INSITE) FIRE STOP (OPTION BY INSITE)	
**	OTHER OPTIONS AVAILABLE (PROJECT SPECIFIC) 128mm SYSTEM CAVITY FOR 75mm THICK INSULATION 153mm SYSTEM CAVITY FOR 100mm THICK INSULATION	
	PARTS LIST	
1	ENCLAD™ FOLDED ALUMINIUM PANEL	
2	ENCLAD EN01 ALUMINIUM HELPING HAND BRACKET	
3	ENCLAD EN01 ALUMINIUM CHANNEL PROFILE	
4	ENCLAD FIXING FOR HOOK (STAINLESS STEEL)	
5	5 ENCLAD BRACKET TO RAIL FIXING (STAINLESS STEEL)	
6	ENCLAD HOST STRUCTURAL FIXING (STAINLESS STEEL)	
7		
8		
9	CAVITY INSULATION (OPTION BY INSITE)	
10	BUILDING WRAP / MEMBRANE (OPTION BY INSITE)	
11	RIGID AIR BARRIER / SHEATHING BOARD (OPTION BY INSITE)	
12	WALL INSULATION (BY OTHERS)	
13	PLASTER BOARD (BY OTHERS)	
-		
	* SOLID SHEET OPTIONS	
•	SOLID ALUMINIUM	
•	ALUCOLUX®	
•	PERFORATED ALUMINIUM	
•	STAINLESS STEEL	
•	COPPER	
•	SOLID ZINC	

Cladding Type:

ENCLAD™ SOLID SHEET *

Support System:

ENCLAD™ EN04 - HOOK ON SECRET FIXED

Detail Description:

BRICKWALL AT BASE DRIP DETAIL(SECTION VIEW)

Scale @ A3 : 1:2	Rev.: NOV 2022
System #:	Detail # :
SS-EN04-HOP-SF2	15

ENCLAD™ RAINSCREEN SYSTEMS



101 STATION ROAD, PENROSE, AUCKLAND 1061 NEW ZEALAND