


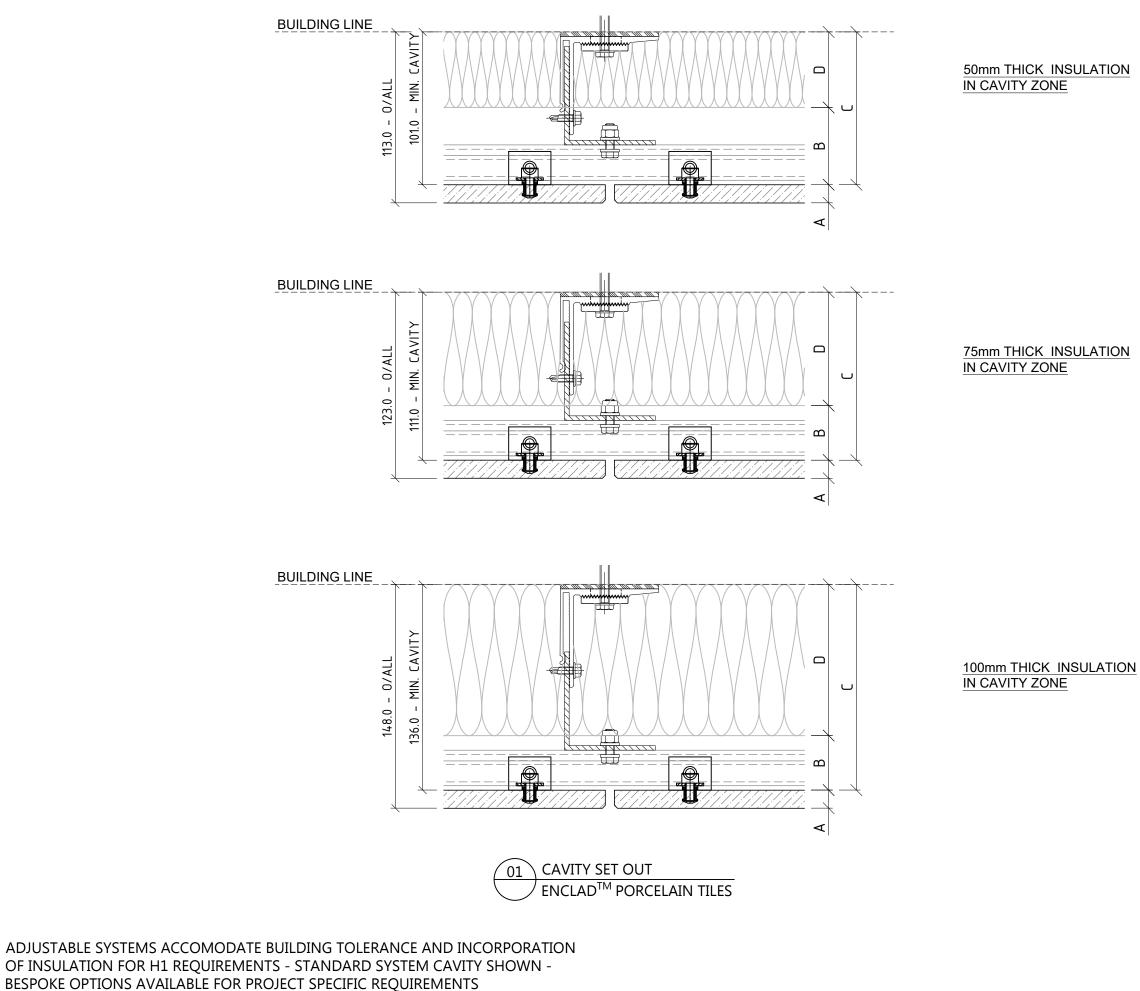
ENCLADTM PORCELAIN TILES ENCLADTM EN03 SUPPORT SYSTEM HOOK ON SECRET FIXED

DRAWING REGISTER			
PAGE	DETAIL DESCRIPTION	DETAIL #	REV.
00/15	COVER PAGE	00	NOV 22
01/15	CAVITY SET OUT	01	NOV 22
02/15	SCHEMATIC	02	NOV 22
03/15	VERTICAL PANEL JOINT DETAIL (PLAN VIEW)	03	NOV 22
04/15	BRICKWALL ABUTMENT DETAIL (PLAN VIEW)	04	NOV 22
05/15	INTERNAL CORNER PANEL DETAIL (PLAN VIEW)	05	NOV 22
06/15	EXTERNAL CORNER PANEL DETAIL (PLAN VIEW)	06	NOV 22
07/15	WINDOW JAMB DETAIL (PLAN VIEW)	07	NOV 22
08/15	DOOR JAMB DETAIL (PLAN VIEW)	08	NOV 22
09/15	CONCRETE WALL ABUTMENT DETAIL (PLAN VIEW)	09	NOV 2
10/15	HORIZONTAL PANEL JOINT DETAIL (SECTION VIEW)	10	NOV 2
11/15	PARAPET FLASHING DETAIL (SECTION VIEW)	11	NOV 2
12/15	WINDOW HEAD DETAIL (SECTION VIEW)	12	NOV 2
13/15	DOOR HEAD DETAIL (SECTION VIEW)	13	NOV 2
14/15	WINDOW SILL DETAIL (SECTION VIEW)	14	NOV 2
15/15	BRICKWALL AT BASE DRIP DETAIL (SECTION VIEW)	15	NOV 2



RAINSCREEN SYSTEMS

EN03 - ADJUSTABLE SYSTEM CAVITY

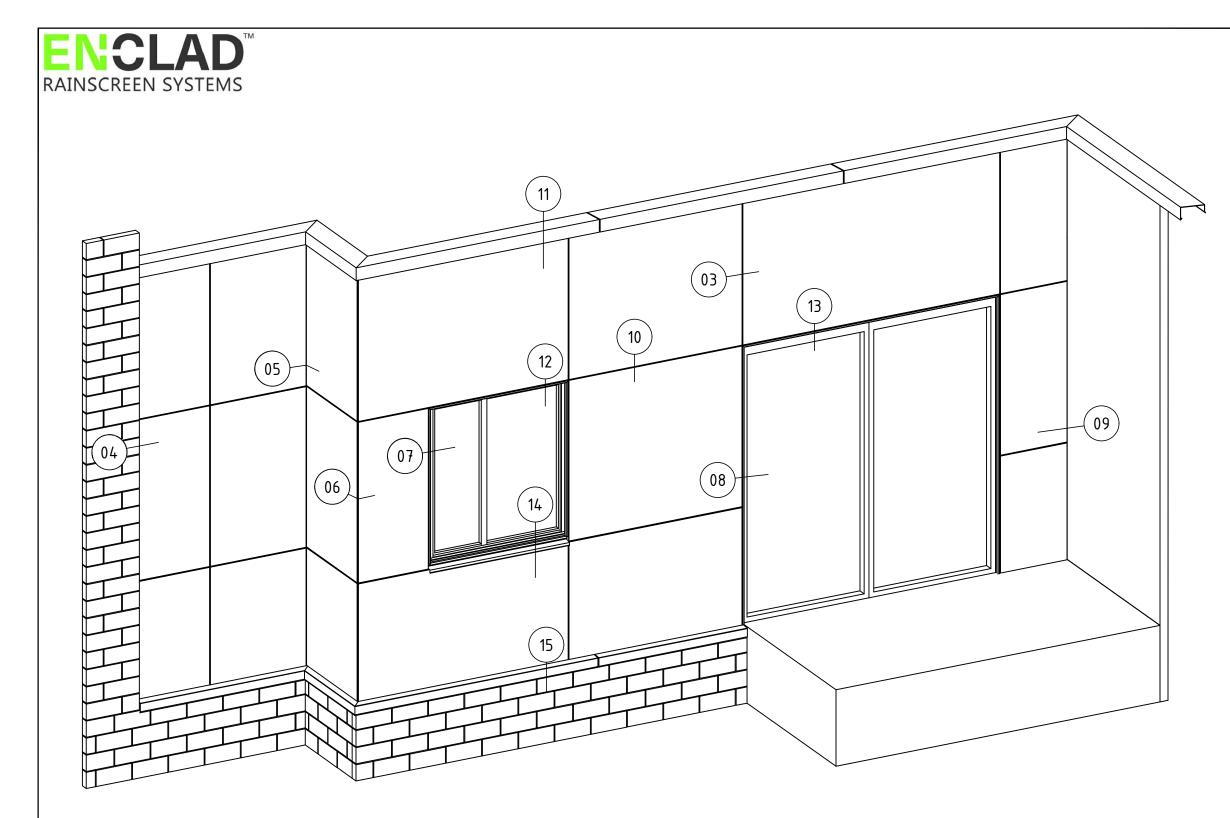


Th	ermosash		TE	
COPYRIG OF INSITE	HT : THESE DESIGNS, DETAILS AI FACADES LTD.	ND/OR SPECIFICATIONS	AND THE COPYRI	GHT THEREIN, REMAIN THE PROPERTY
DEPENDIN ENSURING BUILDING	UP INSITE PACADES ETU: DISCLAIMER: THESE ETAILS ARE PROVIDED FOR INDICATIVE PURPOSES ONLY. CONSTRUCTION/SYSTEM DETAILS CAN VARY DEPRIVING ON PROJECT SPECIFIC SPECIFICATION AND ENGINEERING REQUIREMENTS. THE DESIGNER IS RESPONSIBLE FOR ENSURING DETAILS SATTERY ALL NEW ZEALAND BUILDING CODE CLAUSES. THE DESIGNER IS RESPONSIBLE FOR ENSURING BUILDING WRAPS, FRESTOPS AND INSULATION/SPECIFICATION COMPLY WITH MANUFACTURES RECOMMENDATIONS AND NZEC REGULATIONS. REFER TO INSITE WEBSITE FOR FULL TERMS AND CONDITIONS.			
		LEGEI	ND	
Α	ENCLAD [™] PORC	ELAIN TILES		
В	36mm - 51mm N	IOMINAL VENTI	ATION ZON	IE (AIR GAP)
С	* 101mm SYSTEM INSULATION	M CAVITY TO AC	COMMODA	TE 50mm THICK
D	* 50mm INSULA FIRE STOP (OPTIC		Y INSITE)	
*	OTHER OPTIONS 111mm SYSTEM 136mm SYSTEM	CAVITY FOR 75r	nm THICK IN	ISULATION
	Cladding Type : ENCLAD [™] PORCELAIN TILES			
Support System : ENCLAD [™] EN03 - HOOK ON SECRET FIXED				
Detail Description : CAVITY SETOUT (PLAN VIEW)				
Scale	e @ A3 : 1:2.5			Rev.: NOV 2022
Syste	em # :			Detail # :
-	RC-EN03-H	OR-SF5		01
ENCLAD [™] RAINSCREEN SYSTEMS				
		1		101 STATION ROAD, PENROSE, AUCKLAND 1061 NEW ZEALAND
				P: +64 9 307 1529 www.insitefacades.co.nz


www.insitefacades.









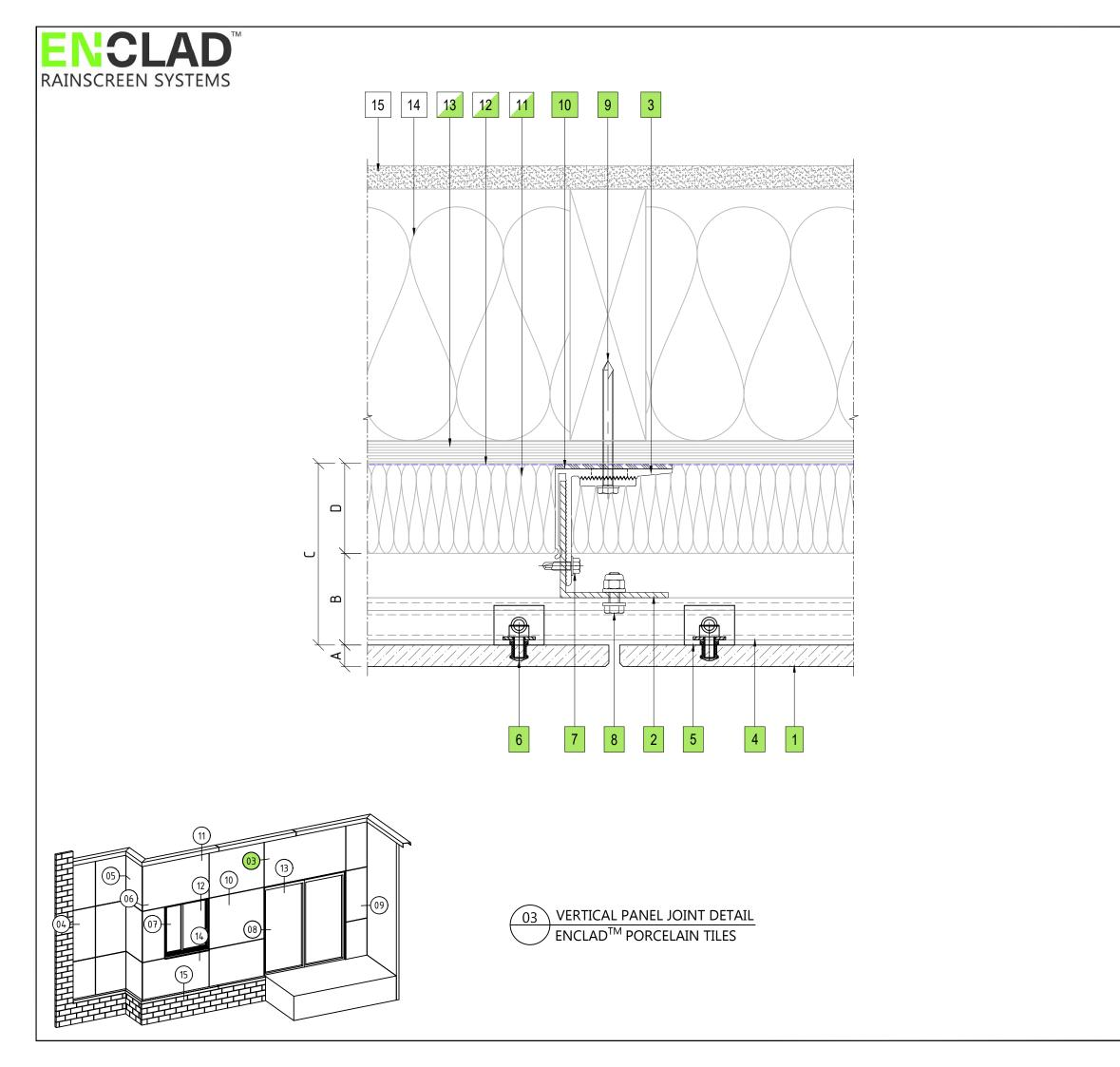


P: +64 9 307 1529

www.insitefacades.co.n

FACADES

PART OF THE THERMOSASH GROUP COMPANIES :



NZBC REGULATIONS. REFER TO INSITE WEBSITE FOR FULL TERMS AND CONDITIONS.			
	LEGEND		
А	ENCLAD [™] PORCELAIN TILES		
В	36mm - 51mm NOMINAL VENTILATION ZON	e (AIR GAP)	
с	* 101mm SYSTEM CAVITY TO ACCOMMODATE 50mm THICK INSULATION		
D	* 50mm INSULATION (OPTION BY INSITE) FIRE STOP (OPTION BY INSITE)		
*	OTHER OPTIONS AVAILABLE (PROJECT SPECI 111mm SYSTEM CAVITY FOR 75mm THICK IN 136mm SYSTEM CAVITY FOR 100mm THICK II	SULATION	
	PARTS LIST		
1	ENCLAD TM PORCELAIN TILE		
2	ENCLAD EN01 ALUMINIUM SUPPORT PROFIL	E	
3	ENCLAD EN01 ALUMINIUM HELPING HAND E	RACKET	
4	ENCLAD EN01 ALUMINIUM HORIZONTAL RAI	L	
5	ENCLAD EN01 ALUMINIUM TILE CLIP		
6	ENCLAD TILE FIXING (STAINLESS STEEL)		
7	ENCLAD BRACKET TO RAIL FIXING (STAINLES	S STEEL)	
8	ENCLAD RAIL TO RAIL FIXING (STAINLESS STE	,	
9	ENCLAD HOST STRUCTURAL FIXING (STAINLE		
9 10			
	ENCLAD THERMAL ISOLATION PAD		
11	CAVITY INSULATION (OPTION BY INSITE)		
12	BUILDING WRAP / MEMBRANE (OPTION BY INSITE)		
13	RIGID AIR BARRIER / SHEATHING BOARD (OPTION BY INSITE)		
14	WALL INSULATION (BY OTHERS)		
15	PLASTER BOARD (BY OTHERS)		
	Cladding Type : ENCLAD [™] PORCELAIN TILES		
Support System : ENCLAD [™] EN03 - HOOK ON SECRET FIXED			
Detail Description : VERTICAL PANEL JOINT DETAIL (PLAN VIEW)			
Scale @ A3 : 1:2 Rev. : NOV 2022			
System # : Detail # :		Detail # :	
PORC-EN03-HOR-SF5 03		03	
EN	CLAD [™] RAINSCREEI	N SYSTEMS	
16		.01 STATION ROAD, PENROSE, UCKLAND 1061 IEW ZEALAND	
		: +64 9 307 1529 www.insitefacades.co.nz	

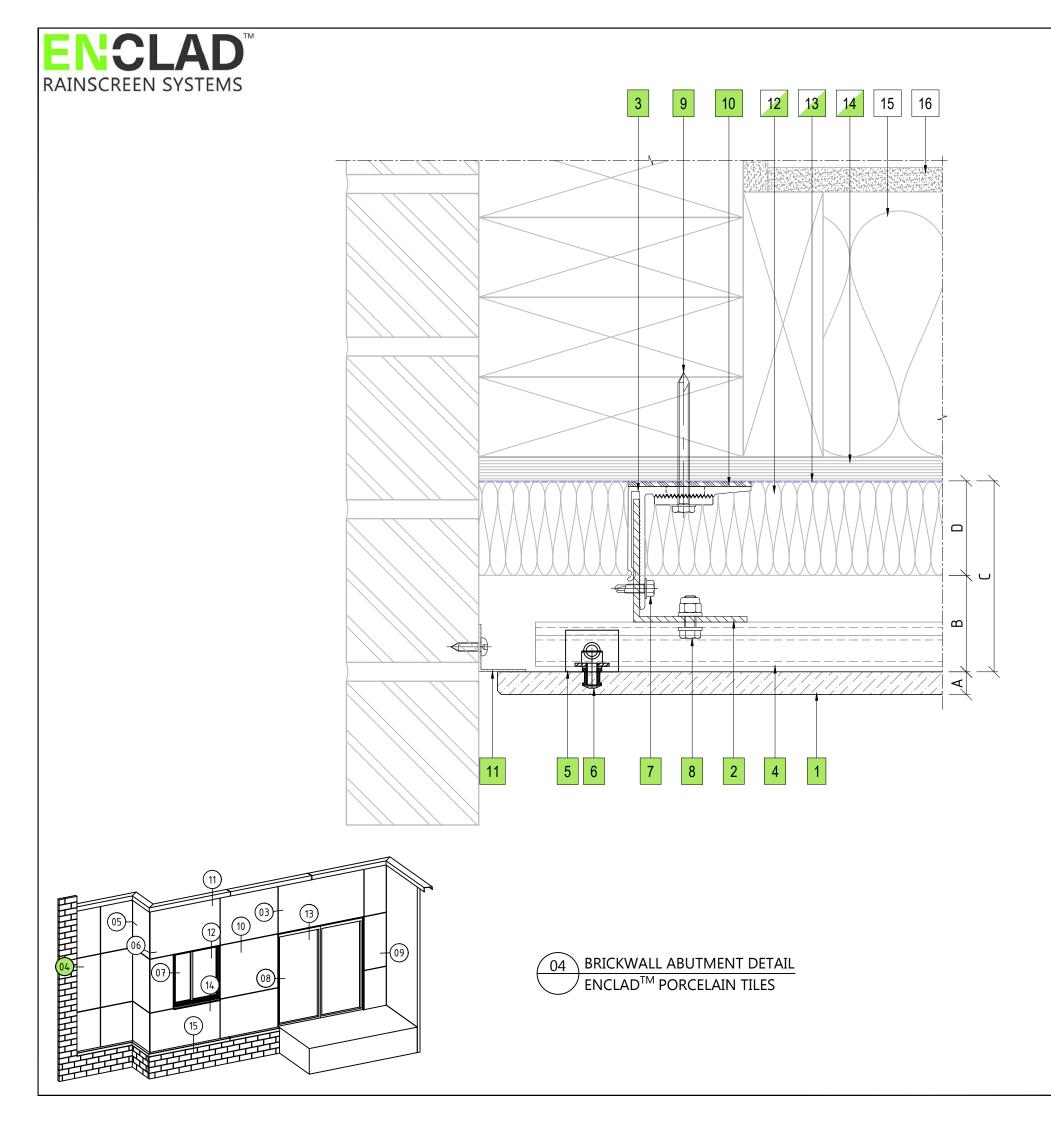
COPYRIGHT : THESE DESIGNS, DETAILS AND/OR SPECIFICATIONS AND THE COPYRIGHT THEREIN, REMAIN THE PROPERTY OF INSITE FACADES LTD.

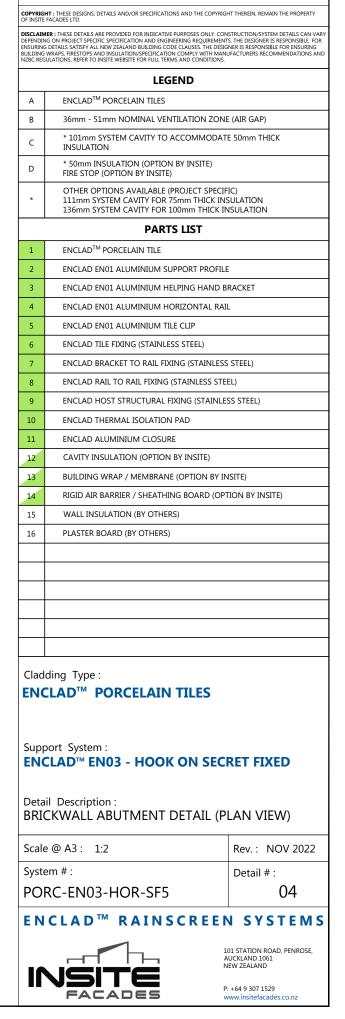
OF INSERT PRODUCT THE DETAILS ARE PROVIDED FOR INDICATIVE PURPOSES ONLY, CONSTRUCTION/SYSTEM DETAILS CAN VARY DESCHAMER : THESE DETAILS ARE PROVIDED FOR INDICATIVE PURPOSES ONLY, CONSTRUCTION/SYSTEM DETAILS CAN VARY DEPENDING ON PROJECT SPECIFIC SPECIFICATION AND ENGINEERING REQUIREMENTS. THE DESIGNER IS RESPONSIBLE FOR ENSURING DETAILS SATISY ALL NEW ZELAND BUILDING CODE CLAUSES. THE DESIGNER IS RESPONSIBLE FOR ROUGING BUILDING WIRAS, FIRESTOR SAND INSULATION/SPECIFICATION COMPTY WITH MANUFACTURERS RECOMMENDATIONS AND BUILDING WIRAS, FIRESTOR SAND INSULATION/SPECIFICATION COMPTY WITH MANUFACTURERS RECOMMENDATIONS AND

Y





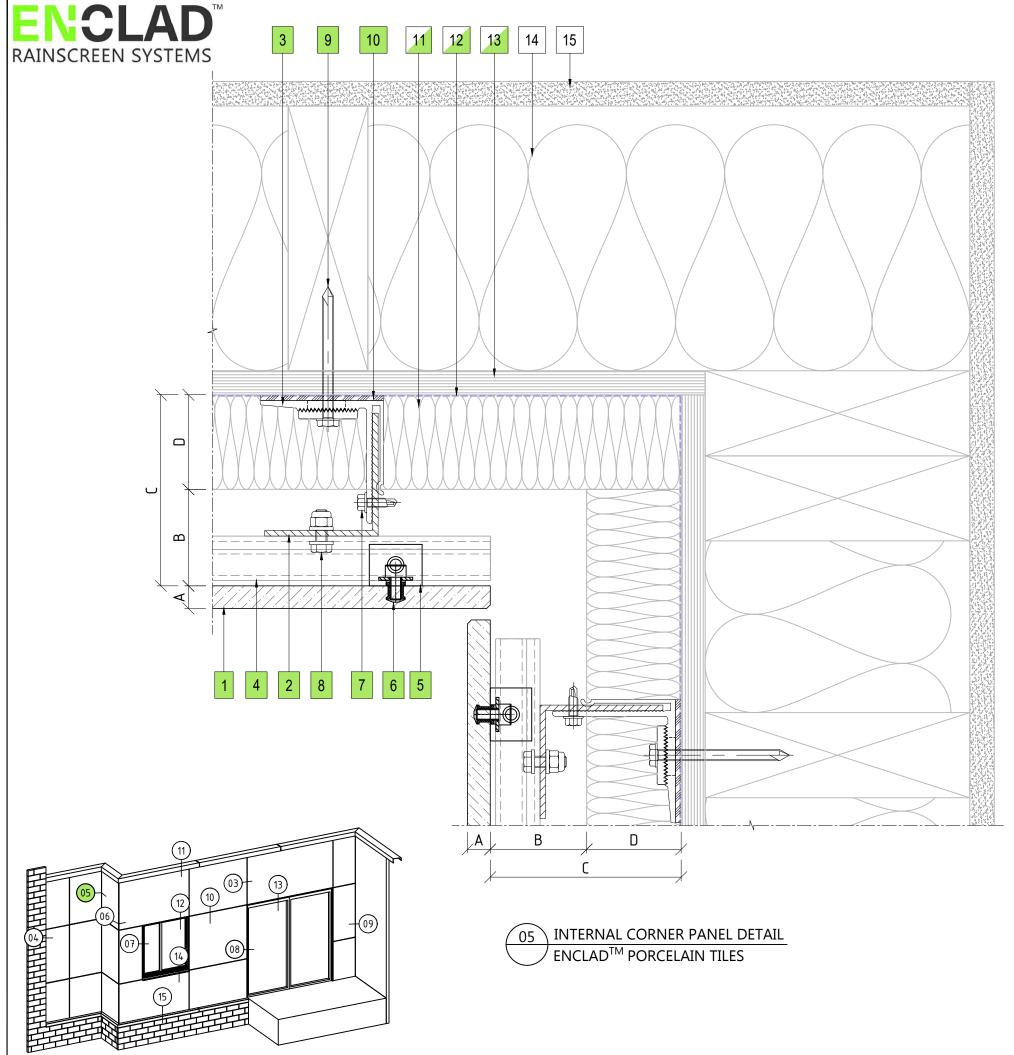


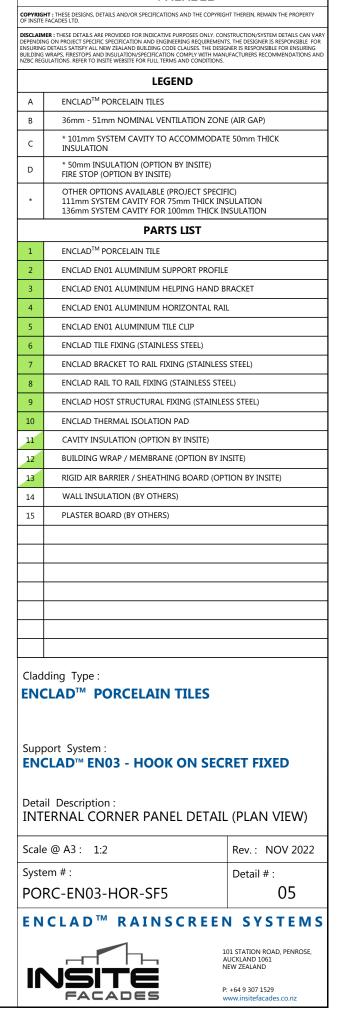


Y





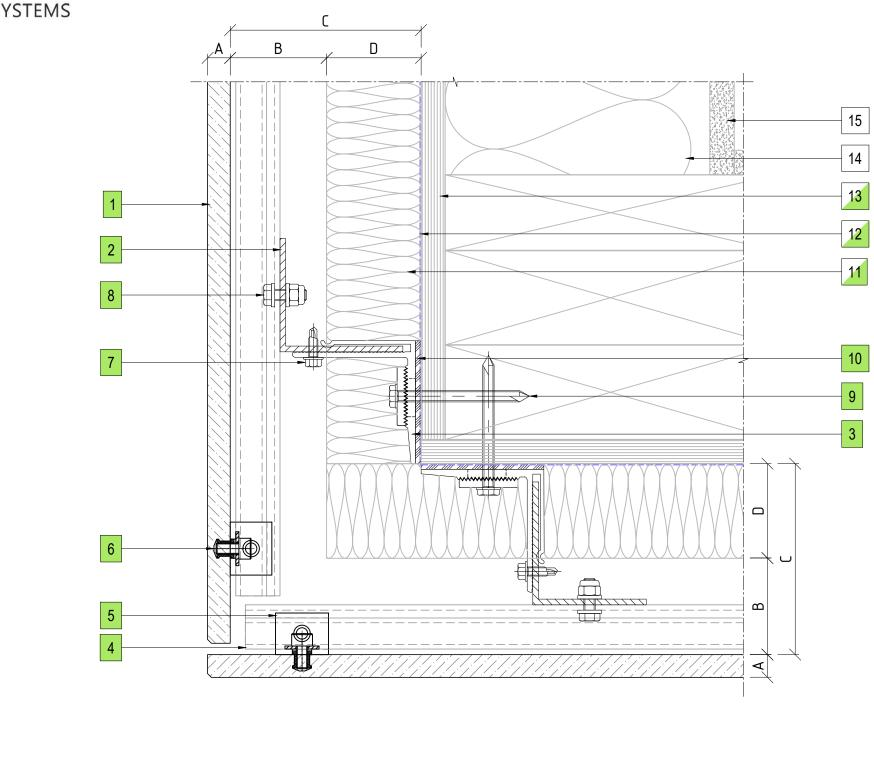


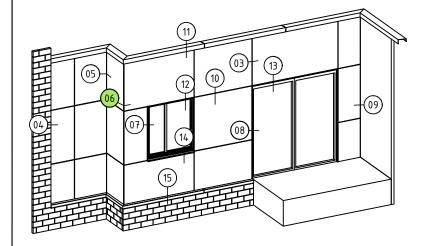




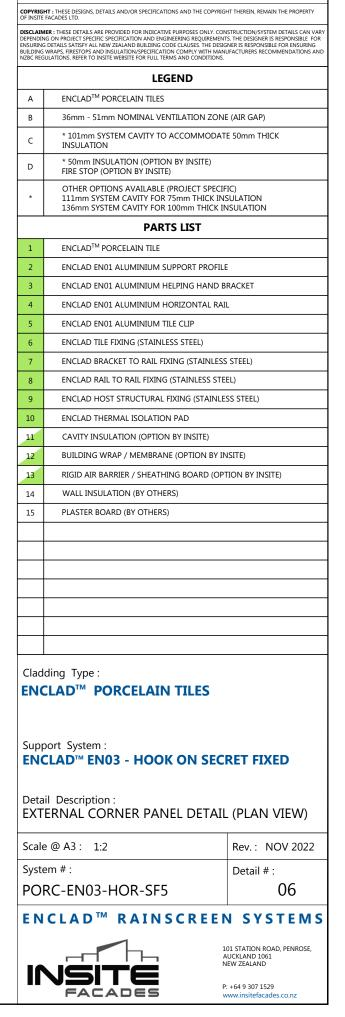






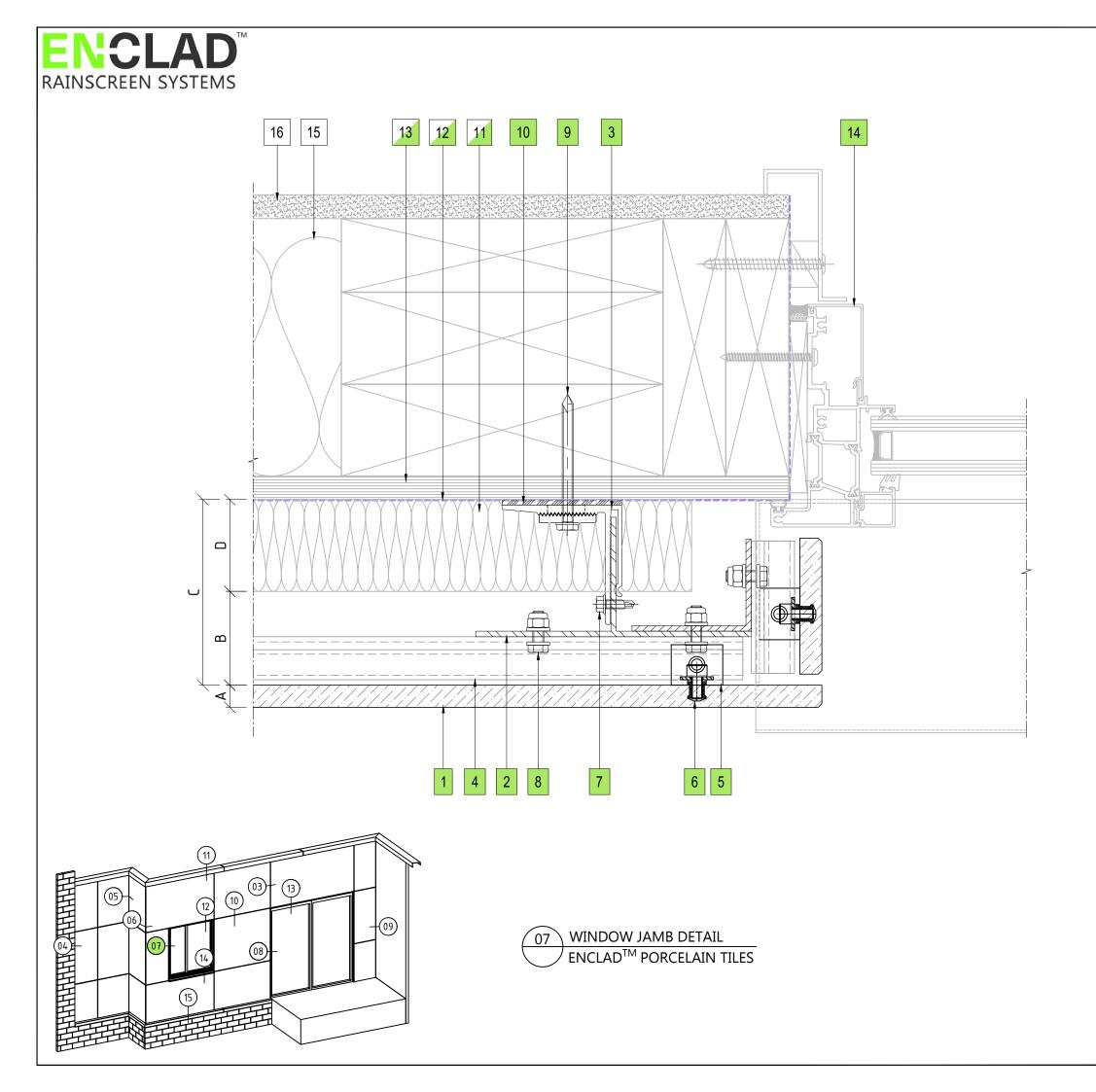


06 EXTERNAL CORNER PANEL DETAIL ENCLAD[™] PORCELAIN TILES





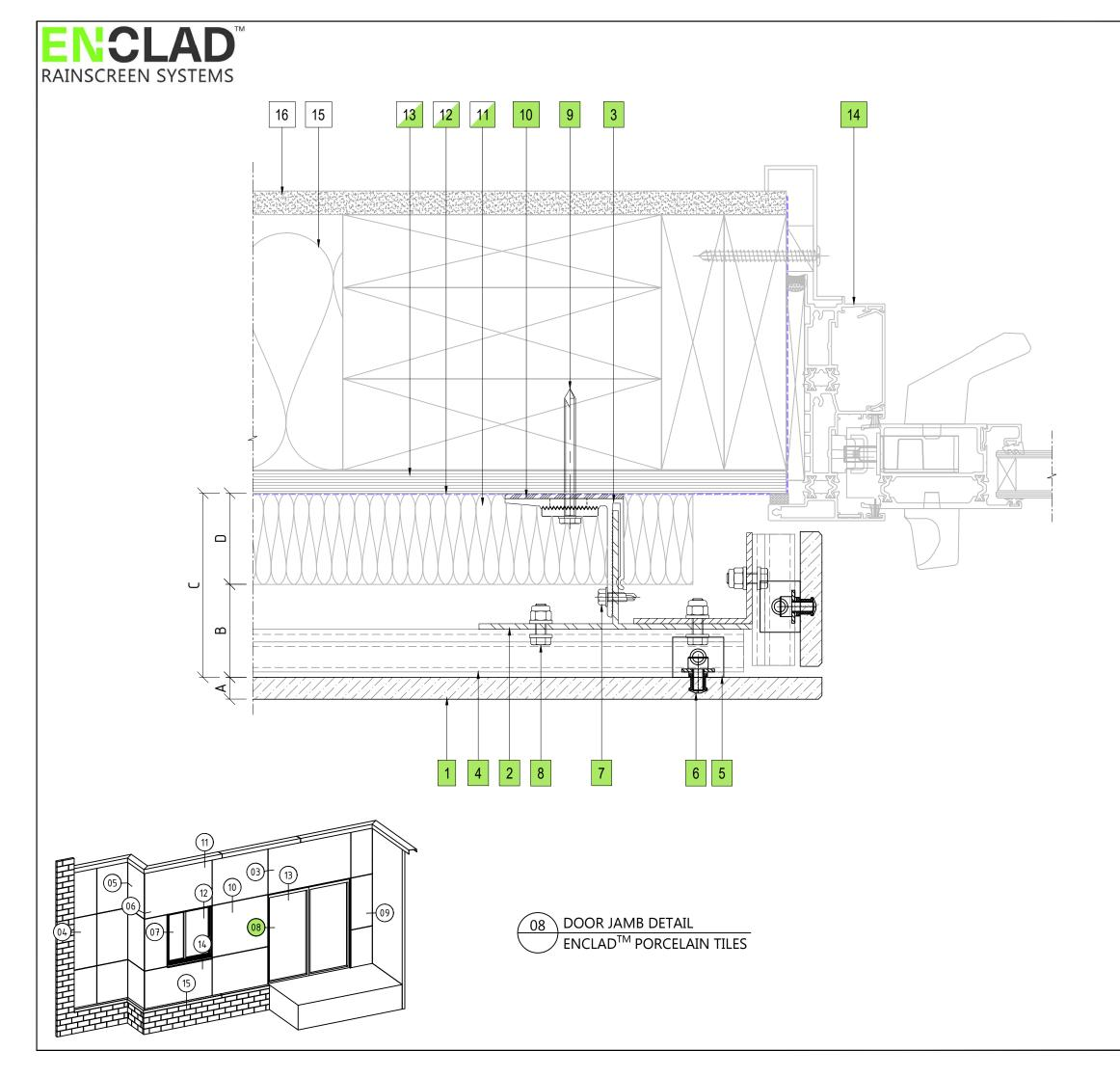












D	* 50mm INSULATION (OPTION BY INSITE) FIRE STOP (OPTION BY INSITE)		
*	OTHER OPTIONS AVAILABLE (PROJECT SPECIF 111mm SYSTEM CAVITY FOR 75mm THICK INS 136mm SYSTEM CAVITY FOR 100mm THICK IN	SULATION	
	PARTS LIST		
1	ENCLAD TM PORCELAIN TILE		
2	ENCLAD EN01 ALUMINIUM SUPPORT PROFILE		
3	ENCLAD EN01 ALUMINIUM HELPING HAND B	RACKET	
4	ENCLAD EN01 ALUMINIUM HORIZONTAL RAIL	-	
5	ENCLAD EN01 ALUMINIUM TILE CLIP		
6	ENCLAD TILE FIXING (STAINLESS STEEL)		
7	ENCLAD BRACKET TO RAIL FIXING (STAINLESS	STEEL)	
8	ENCLAD RAIL TO RAIL FIXING (STAINLESS STEE	EL)	
9	ENCLAD HOST STRUCTURAL FIXING (STAINLES	SS STEEL)	
10	ENCLAD THERMAL ISOLATION PAD		
11	CAVITY INSULATION (OPTION BY INSITE)		
12	BUILDING WRAP / MEMBRANE (OPTION BY IN	SITE)	
13	RIGID AIR BARRIER / SHEATHING BOARD (OPT	ION BY INSITE)	
14	ALUMINIUM DOORS, WINDOWS & REVEALS (OPTION BY INSITE)	
15	WALL INSULATION (BY OTHERS)		
16	PLASTER BOARD (BY OTHERS)		
	Cladding Type : ENCLAD [™] PORCELAIN TILES		
	Support System : ENCLAD [™] EN03 - HOOK ON SECRET FIXED		
	Detail Description : DOOR JAMB DETAIL (PLAN VIEW)		
Scale	Scale @ A3 : 1:2 Rev. : NOV 2022		
Syste	System # : Detail # :		
PORC-EN03-HOR-SF5 08			
ENCLAD™ RAINSCREEN SYSTEMS			
11	101 STATION ROAD, PENROSE, AUCKLAND 1061 NEW ZEALAND		
		+64 9 307 1529 ww.insitefacades.co.nz	

DISCLAIMER : THESE DETAILS ARE PROVIDED FOR INDICATIVE PURPOSES ONLY. CONSTRUCTION/SYSTEM DETAILS CAN VARY DEPENDING ON PROJECT SPECIFIC SPECIFICATION AND ENGINEERING REQUIREMENTS. THE DESIGNER IS RESPONSIBLE FOR ENSURING DETAILS SATISTY ALL NEW ZEALAND BUILDING CODE CLAUSES. THE DESIGNER IS RESPONSIBLE FOR ENSURING BUILDING WRAPS, FIRESTOPS AND INSULATION/SPECIFICATION COMPLY WITH MANUFACTURERS RECOMMENDATIONS AND NEEC REGULATIONS. REFER TO INSTIL WEBSITE FOR FULL TERMS AND CONDITIONS.

LEGEND

36mm - 51mm NOMINAL VENTILATION ZONE (AIR GAP)

* 101mm SYSTEM CAVITY TO ACCOMMODATE 50mm THICK INSULATION

ENCLADTM PORCELAIN TILES

Y

Thermosash

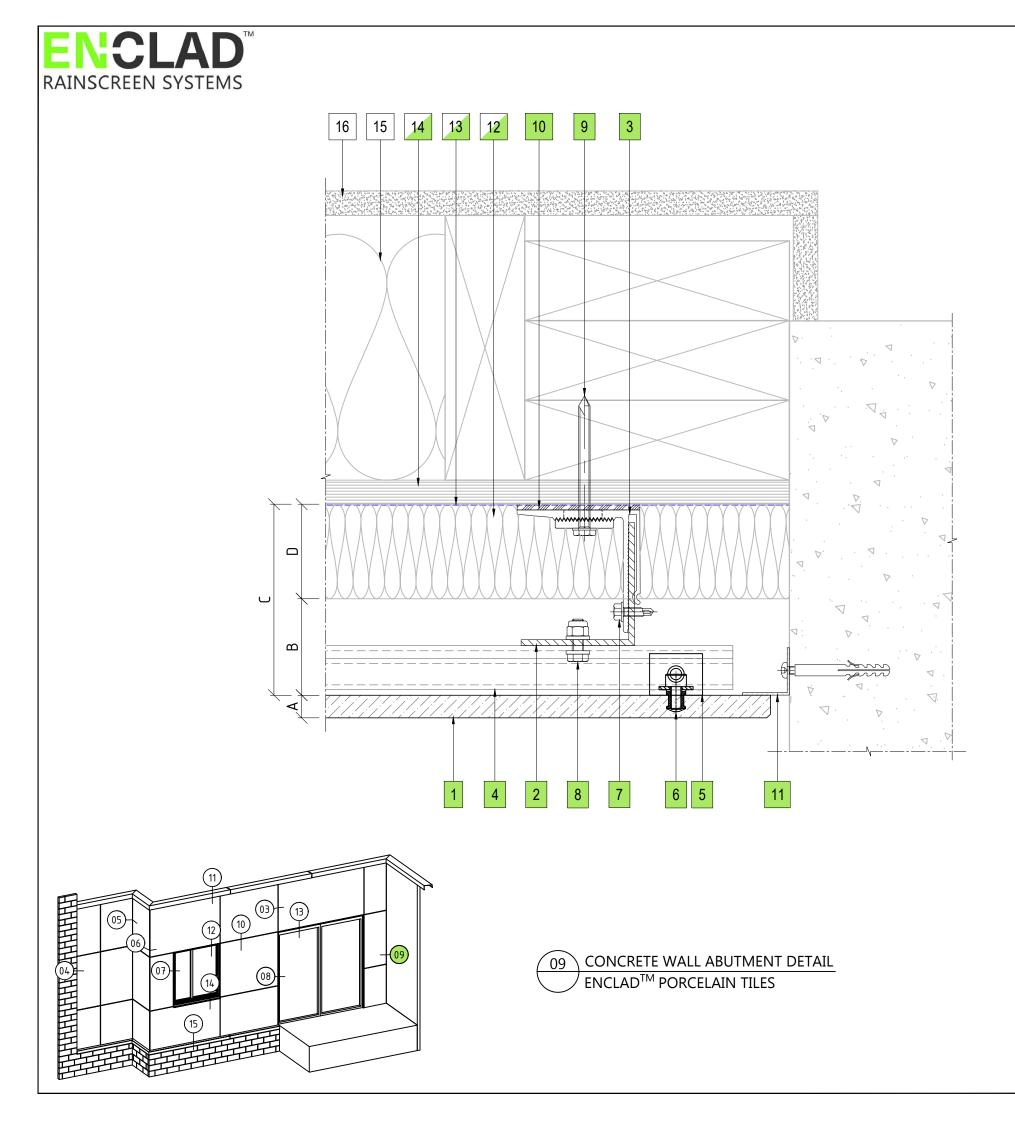
А

В

С









P: +64 9 307 1529

www.insitefacades.co.n

PORC-EN03-HOR-SF5 ENCLAD[™] RAINSCREEN SYSTEMS

System # :

Detail # : 09

Scale @ A3 : 1:2.5

Rev.: NOV 2022

Detail Description : CONCRETE WALL ABUTMENT DETAIL (PLAN VIEW)

Support System : ENCLAD[™] EN03 - HOOK ON SECRET FIXED

Cladding Type : **ENCLAD[™] PORCELAIN TILES**

NZBC REC	WRAPS, FIRESTOPS AND INSULATION/SPECIFICATION COMPLY WITH MANUFACTURERS RECOMMENDATIONS AND SULATIONS. REFER TO INSITE WEBSITE FOR FULL TERMS AND CONDITIONS.
	LEGEND
А	ENCLAD [™] PORCELAIN TILES
В	36mm - 51mm NOMINAL VENTILATION ZONE (AIR GAP)
С	* 101mm SYSTEM CAVITY TO ACCOMMODATE 50mm THICK INSULATION
D	* 50mm INSULATION (OPTION BY INSITE) FIRE STOP (OPTION BY INSITE)
*	OTHER OPTIONS AVAILABLE (PROJECT SPECIFIC) 111mm SYSTEM CAVITY FOR 75mm THICK INSULATION 136mm SYSTEM CAVITY FOR 100mm THICK INSULATION
	PARTS LIST
1	ENCLAD TM PORCELAIN TILE
2	ENCLAD EN01 ALUMINIUM SUPPORT PROFILE
3	ENCLAD EN01 ALUMINIUM HELPING HAND BRACKET
4	ENCLAD EN01 ALUMINIUM HORIZONTAL RAIL
5	ENCLAD EN01 ALUMINIUM TILE CLIP
6	ENCLAD TILE FIXING (STAINLESS STEEL)
7	ENCLAD BRACKET TO RAIL FIXING (STAINLESS STEEL)
8	ENCLAD RAIL TO RAIL FIXING (STAINLESS STEEL)
9	ENCLAD HOST STRUCTURAL FIXING (STAINLESS STEEL)
10	ENCLAD THERMAL ISOLATION PAD
11	ENCLAD ALUMINIUM CLOSURE
12	CAVITY INSULATION (OPTION BY INSITE)
13	BUILDING WRAP / MEMBRANE (OPTION BY INSITE)
14	RIGID AIR BARRIER / SHEATHING BOARD (OPTION BY INSITE)
15	WALL INSULATION (BY OTHERS)
16	PLASTER BOARD (BY OTHERS)

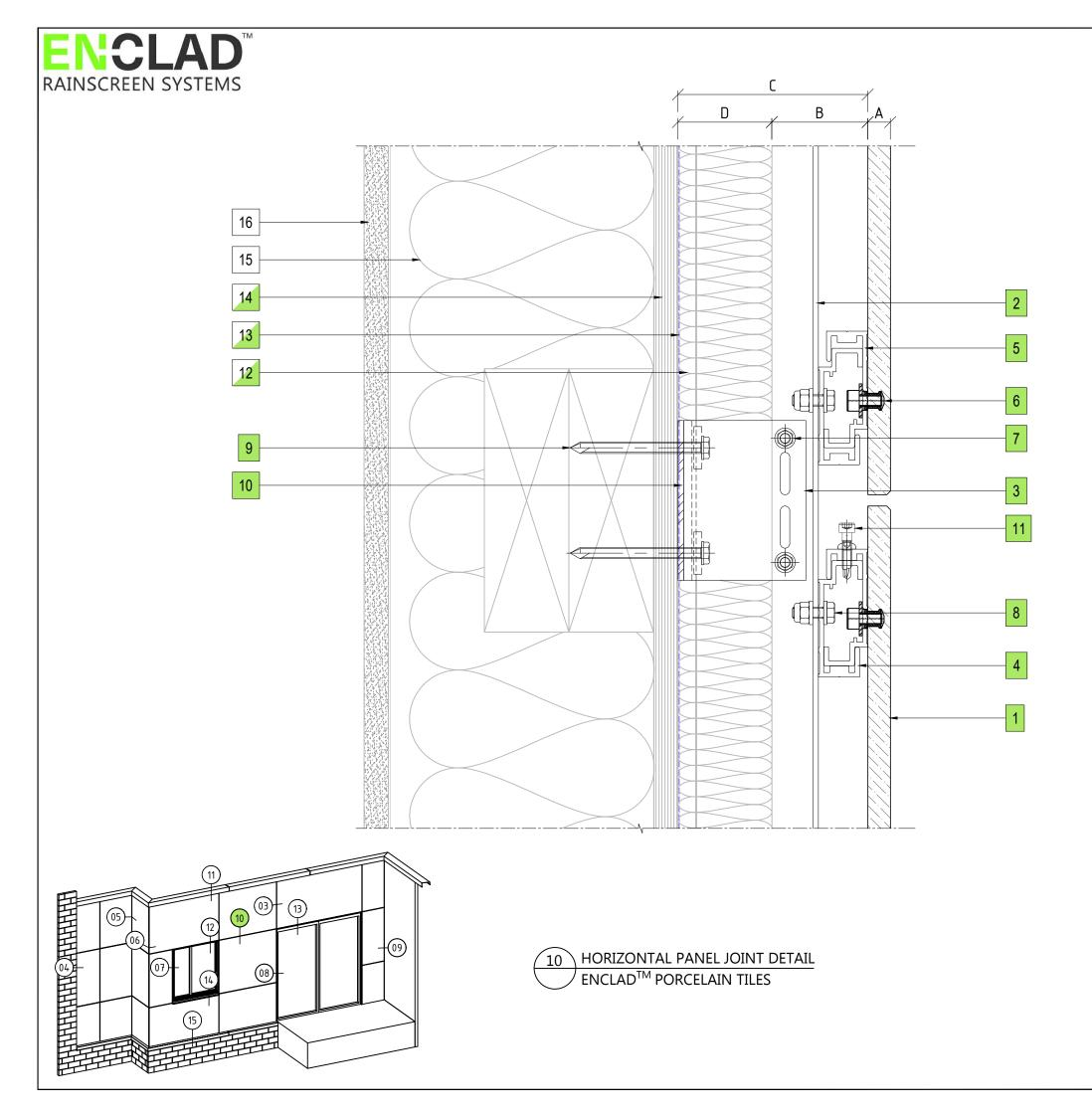
COPYRIGHT : THESE DESIGNS, DETAILS AND/OR SPECIFICATIONS AND THE COPYRIGHT THEREIN, REMAIN THE PROPERTY OF INSITE FACADES LTD.

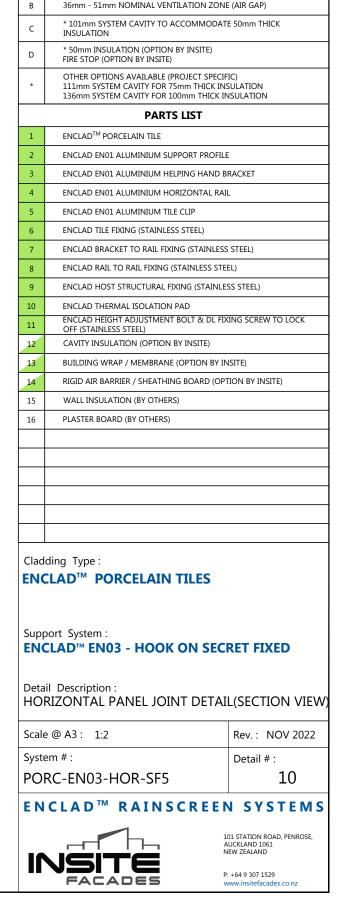
DISCLAIMER : THESE DETAILS ARE PROVIDED FOR INDICATIVE PURPOSES ONLY. CONSTRUCTION/SYSTEM DETAILS CAN VAR DEPENDING ON PROJECT SPECIFIC SPECIFICATION AND ENGINEERING REQUIREMENTS. THE DESIGNER IS RESPONSIBLE FOR ENSURING DETAILS SATISFY ALL NEW ZEALAND BUILDING CODE CLAUSES. THE DESIGNER IS RESPONSIBLE FOR ENSURING BUILDING WEAPS, FIRESTOPS AND INSULATION/SPECIFICATION COMPLY WITH MANUFACTURERS RECOMMENDATIONS AND MARK REGULATIONS EDEEP TO INSUE WEARTIF CON EULIL TERMS AND CONNITIONS.

Y









DISCLAIMER : THESE DETAILS ARE PROVIDED FOR INDICATIVE PURPOSES ONLY. CONSTRUCTION/SYSTEM DETAILS CAN VAR' DEPENDING ON PROJECT SPECIFIC SPECIFICATION AND ENGINEERING REQUIREMENTS. THE DESIGNER IS RESPONSIBLE FOR ENSURING DETAILS SATISTY ALL NEW ZEALAND BUILDING CODE CLAUGES. THE DESIGNER IS RESPONSIBLE FOR ENSURING BUILDING WRAPS, FIRESTOPS AND INSULATION/SPECIFICATION COMPLY WITH MANUFACTURERS RECOMMENDATIONS AND NZEC REGULATIONS. REFER TO INSULATION WESTER FOR HULT TERMS AND CONDITIONS.

LEGEND

COPYRIGHT : THESE DESIGNS, DETAILS AND/OR SPECIFICATIONS AND THE COPYRIGHT THEREIN, REMAIN THE PROPERTY OF INSITE FACADES LTD.

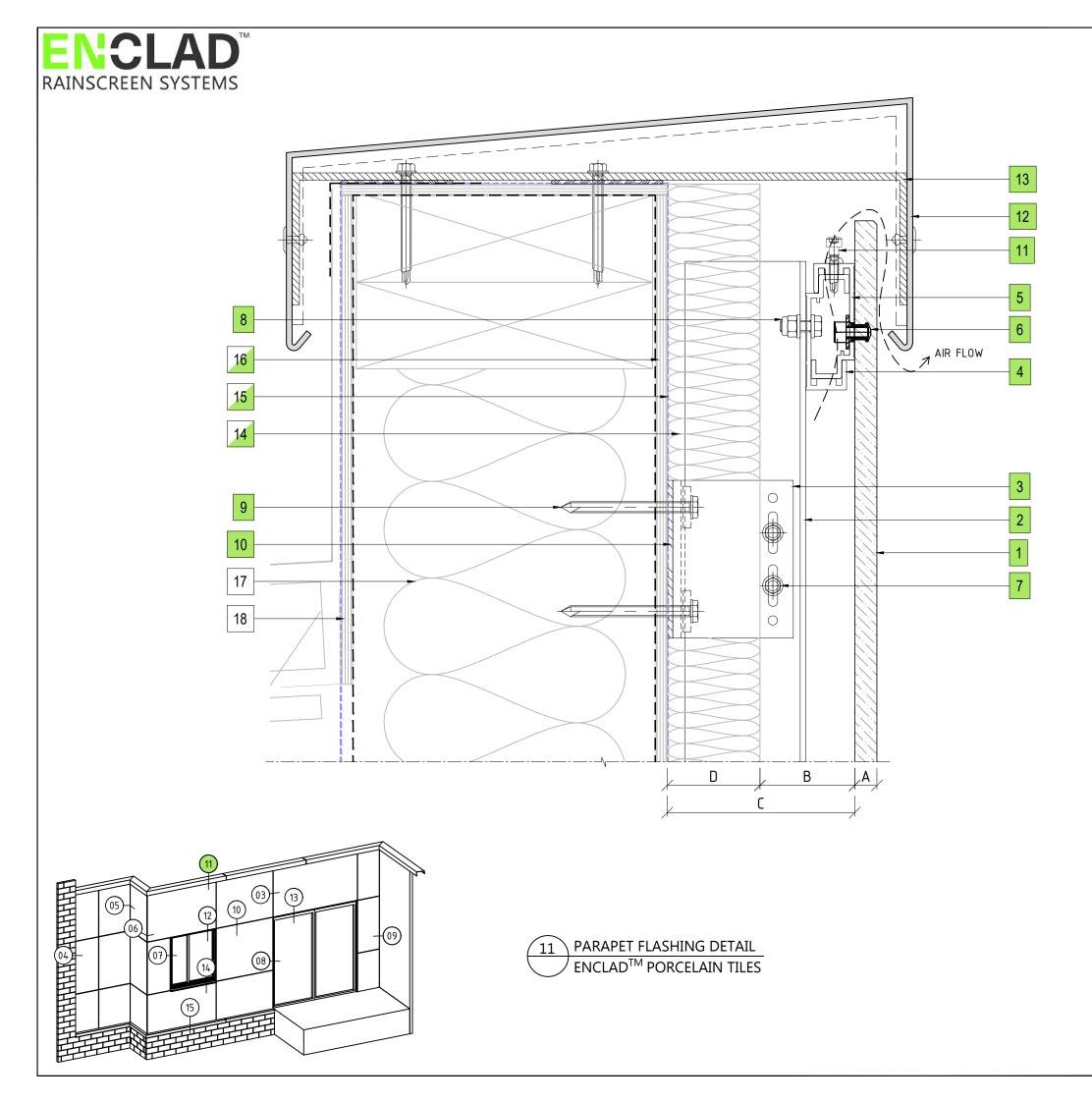


ENCLAD[™] PORCELAIN TILES

А









P: +64 9 307 1529

www.insitefacades.co.n

Rev.: NOV 2022

PORC-EN03-HOR-SF5 11 ENCLAD[™] RAINSCREEN SYSTEMS

System # :

Scale @ A3 : 1:2

Detail # :

Detail Description : PARAPET FLASHING DETAIL (SECTION VIEW)

Support System : ENCLAD[™] EN03 - HOOK ON SECRET FIXED

Cladding Type : **ENCLAD[™] PORCELAIN TILES**

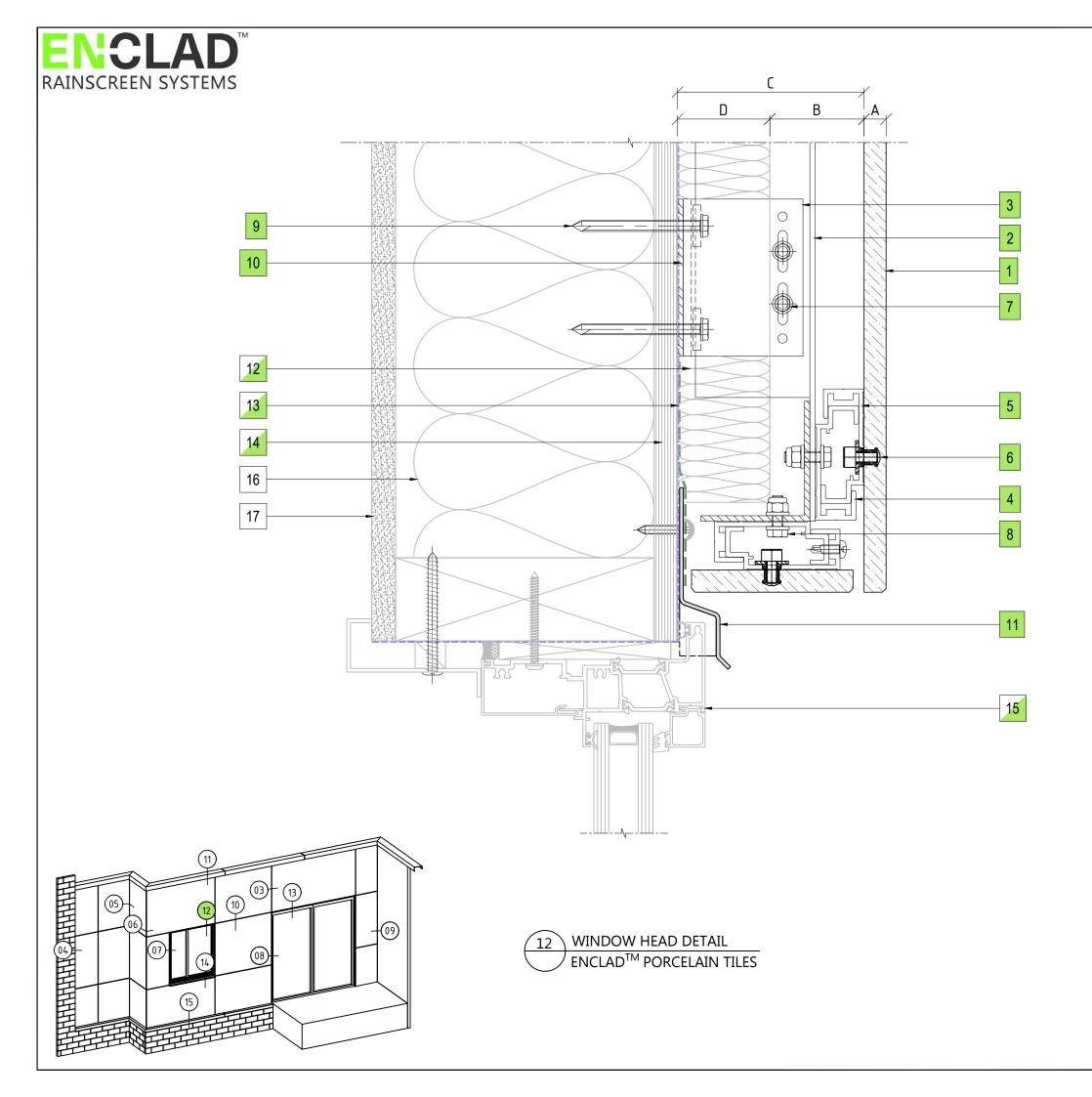
18	PLASTER BOARD (BY OTHERS)

	LEGEND
Α	ENCLAD TM PORCELAIN TILES
В	36mm - 51mm NOMINAL VENTILATION ZONE (AIR GAP)
с	* 101mm SYSTEM CAVITY TO ACCOMMODATE 50mm THICK INSULATION
D	* 50mm INSULATION (OPTION BY INSITE) FIRE STOP (OPTION BY INSITE)
*	OTHER OPTIONS AVAILABLE (PROJECT SPECIFIC) 111mm SYSTEM CAVITY FOR 75mm THICK INSULATION 136mm SYSTEM CAVITY FOR 100mm THICK INSULATION
	PARTS LIST
1	ENCLAD TM PORCELAIN TILE
2	ENCLAD EN01 ALUMINIUM SUPPORT PROFILE
3	ENCLAD EN01 ALUMINIUM HELPING HAND BRACKET
4	ENCLAD EN01 ALUMINIUM HORIZONTAL RAIL
5	ENCLAD EN01 ALUMINIUM TILE CLIP
6	ENCLAD TILE FIXING (STAINLESS STEEL)
7	ENCLAD BRACKET TO RAIL FIXING (STAINLESS STEEL)
8	ENCLAD RAIL TO RAIL FIXING (STAINLESS STEEL)
9	ENCLAD HOST STRUCTURAL FIXING (STAINLESS STEEL)
10	ENCLAD THERMAL ISOLATION PAD
11	ENCLAD HEIGHT ADJUSTMENT BOLT & DL FIXING SCREW TO LOCK OFF (STAINLESS STEEL)
12	ENCLAD ALUMINIUM FLASHING
13	ENCLAD ALUMINIUM BRACKET
14	CAVITY INSULATION (OPTION BY INSITE)
15	BUILDING WRAP / MEMBRANE (OPTION BY INSITE)
16	RIGID AIR BARRIER / SHEATHING BOARD (OPTION BY INSITE)
17	WALL INSULATION (BY OTHERS)
18	PLASTER BOARD (BY OTHERS)

COPYRIGHT : THESE DESIGNS, DETAILS AND/OR SPECIFICATIONS AND THE COPYRIGHT THEREIN, REMAIN THE PROPERTY OF INSITE FACADES LTD. DISCLAIMER : THESE DETAILS ARE PROVIDED FOR INDICATIVE PURPOSES ONLY. CONSTRUCTION/SYSTEM DETAILS CAN VARY DEPENDING ON PROJECT SPECIFIC SPECIFICATION AND ENGINEERING REQUIREMENTS. THE DESIGNER IS RESPONSIBLE FOR ENSURING DETAILS SATISFY ALL HEW ZEALAND BUILDING CODE CLAUGES THE DESIGNER IS RESPONSIBLE FOR ENSURING BUILDING WEAPS, FIRETOPS AND INSULATION/SPECIFICATION COMPLY WITH MANUFACTURERS RECOMMENDATIONS AND MYZER REGULATIONS EESEE TO INSULE WERSTER COM UNIT DAVID CONNITIONS.

WoodsGlass Thermosash

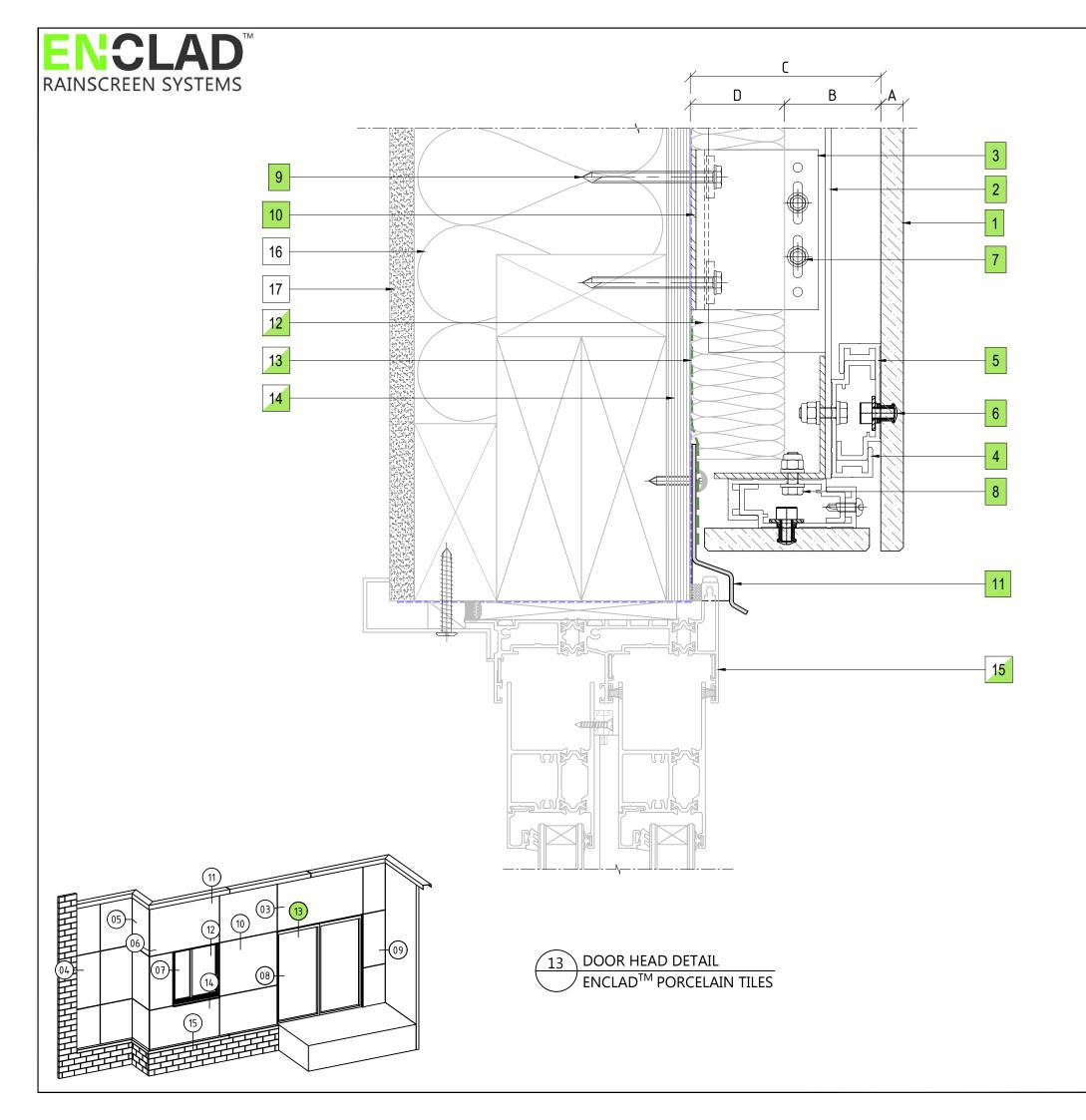
Y







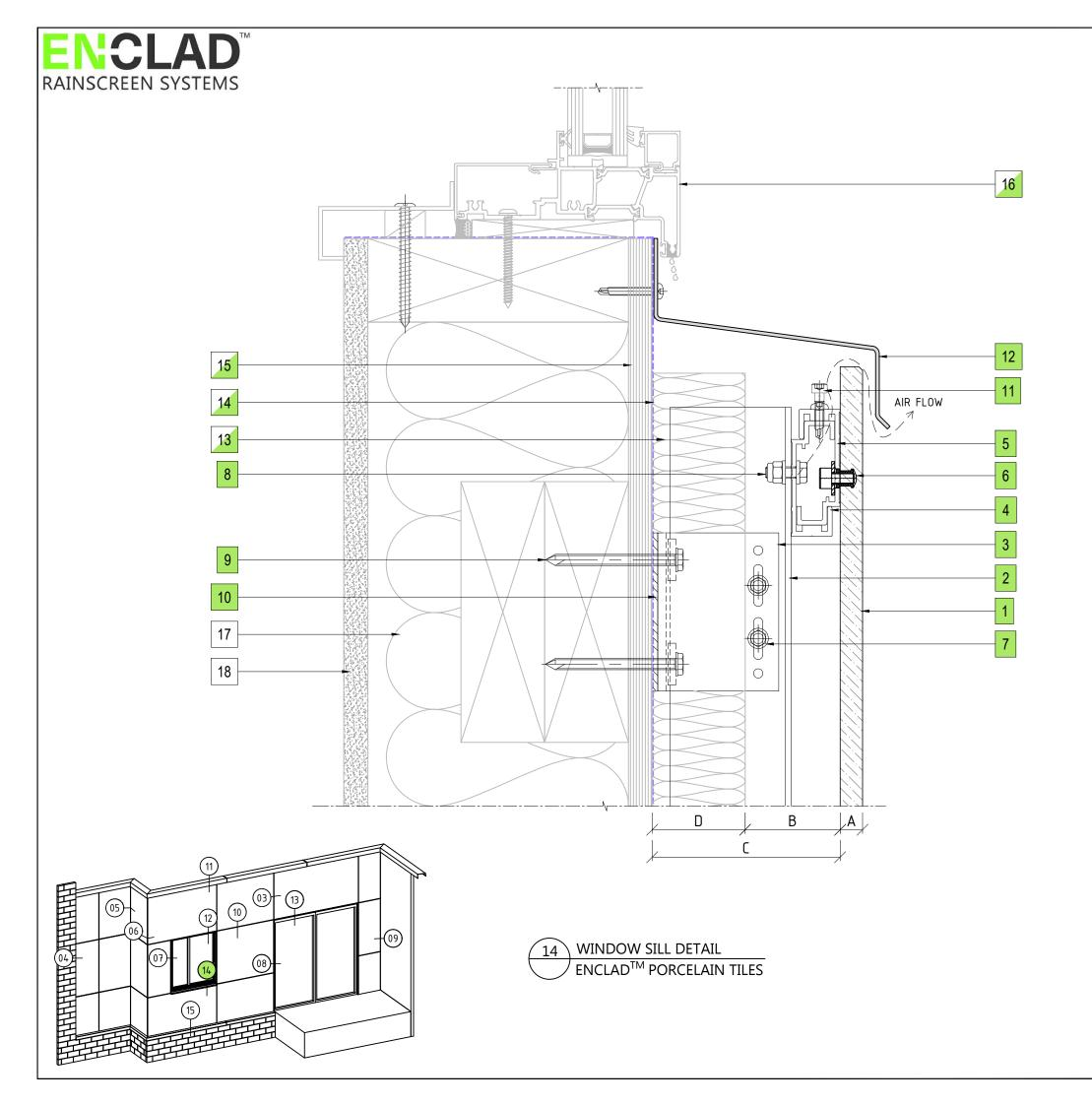














P: +64 9 307 1529

www.insitefacades.co.n

E N C L A D ™	RAINSCREEM	N SYSTEMS
PORC-EN03-H	14	
System # .	Detail # :	

Scale @ A3 : 1:2 System # ·

Rev.: NOV 2022 Detail #

Detail Description : WINDOW SILL DETAIL (SECTION VIEW)

Support System : ENCLAD[™] EN03 - HOOK ON SECRET FIXED

Cladding Type : **ENCLAD[™] PORCELAIN TILES**

	LEGEND
A	ENCLAD TM PORCELAIN TILES
В	36mm - 51mm NOMINAL VENTILATION ZONE (AIR GAP)
с	* 101mm SYSTEM CAVITY TO ACCOMMODATE 50mm THICK INSULATION
D	* 50mm INSULATION (OPTION BY INSITE) FIRE STOP (OPTION BY INSITE)
*	OTHER OPTIONS AVAILABLE (PROJECT SPECIFIC) 111mm SYSTEM CAVITY FOR 75mm THICK INSULATION 136mm SYSTEM CAVITY FOR 100mm THICK INSULATION
	PARTS LIST
1	ENCLAD TM PORCELAIN TILE
2	ENCLAD EN01 ALUMINIUM SUPPORT PROFILE
3	ENCLAD EN01 ALUMINIUM HELPING HAND BRACKET
4	ENCLAD EN01 ALUMINIUM HORIZONTAL RAIL
5	ENCLAD EN01 ALUMINIUM TILE CLIP
6	ENCLAD TILE FIXING (STAINLESS STEEL)
7	ENCLAD BRACKET TO RAIL FIXING (STAINLESS STEEL)
8	ENCLAD RAIL TO RAIL FIXING (STAINLESS STEEL)
9	ENCLAD HOST STRUCTURAL FIXING (STAINLESS STEEL)
10	ENCLAD THERMAL ISOLATION PAD
11	ENCLAD HEIGHT ADJUSTMENT BOLT & DL FIXING SCREW TO LOCK OFF (STAINLESS STEEL)
12	ENCLAD ALUMINIUM FLASHING
13	CAVITY INSULATION (OPTION BY INSITE)
14	BUILDING WRAP / MEMBRANE (OPTION BY INSITE)
15	RIGID AIR BARRIER / SHEATHING BOARD (OPTION BY INSITE)
16	ALUMINIUM DOORS, WINDOWS & REVEALS (OPTION BY INSITE)
17	WALL INSULATION (BY OTHERS)
18	PLASTER BOARD (BY OTHERS)

COPYRIGHT : THESE DESIGNS, DETAILS AND/OR SPECIFICATIONS AND THE COPYRIGHT THEREIN, REMAIN THE PROPERTY OF INSITE FACADES LTD.

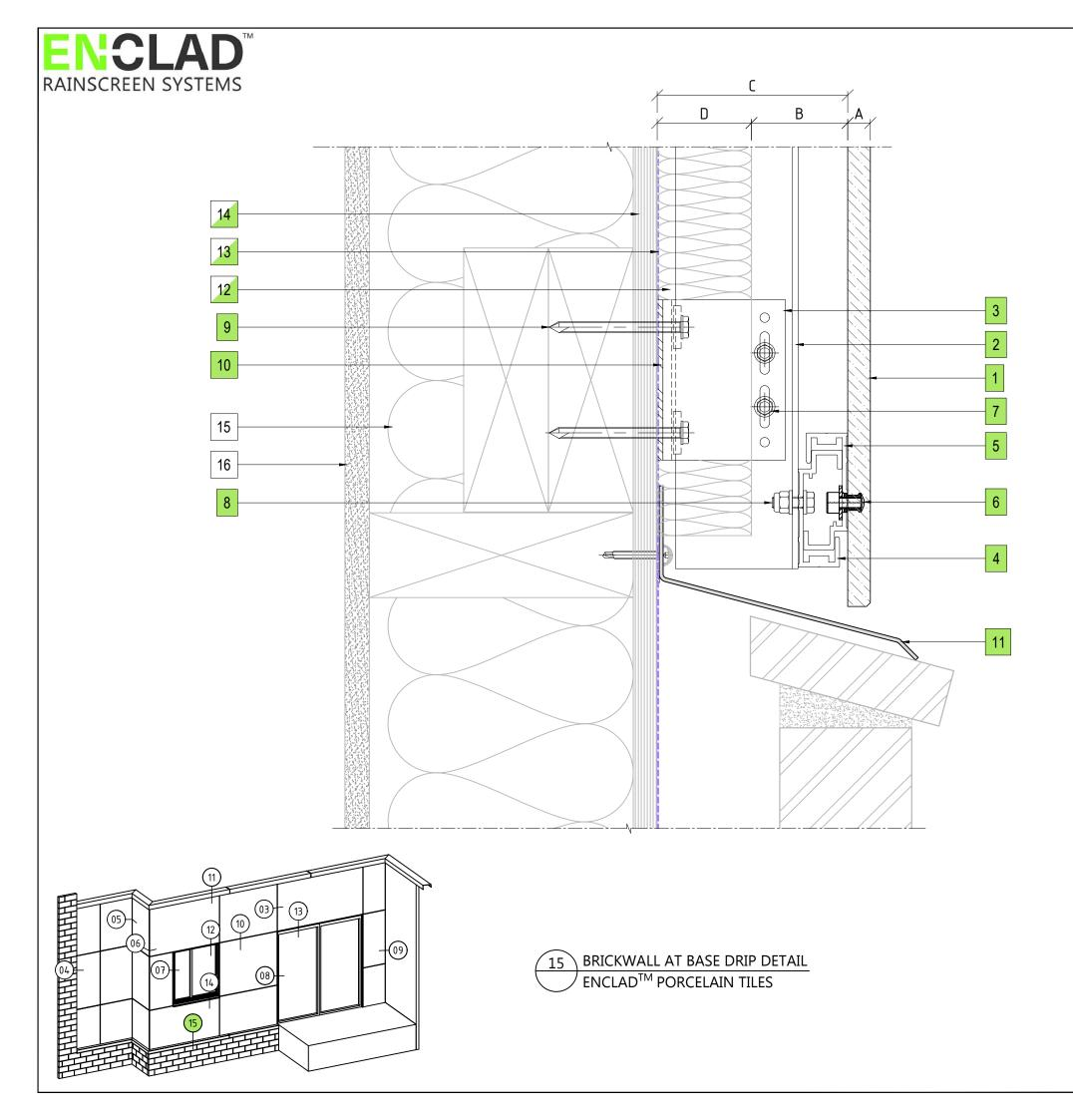
Y

Thermosash



51TE







P: +64 9 307 1529

www.insitefacades.co.n

ENCLAD[™] RAINSCREEN SYSTEMS

System # : PORC-EN03-HOR-SF5 Detail # : 15

Scale @ A3 : 1:2 Rev.: NOV 2022

Detail Description : BRICKWALL AT BASE DRIP DETAIL (SECTION VIEW)

Support System : ENCLAD[™] EN03 - HOOK ON SECRET FIXED

Cladding Type : **ENCLAD[™] PORCELAIN TILES**

BUILDING	5 DEFINITS SATISFY TACKING ZUGANDA DUDUNING CODE CLAUGES, HITE DESINGEN IS RESPONSIBLE FOR ENSOMING WRAPS, FIRESTOPS AND INSULATION/SPECIFICATION COMPLY WITH MANUFACTURERS RECOMMENDATIONS AND JULATIONS, REFER TO INSITE WEBSITE FOR FULL TERMS AND CONDITIONS.
	LEGEND
А	ENCLAD TM PORCELAIN TILES
В	36mm - 51mm NOMINAL VENTILATION ZONE (AIR GAP)
с	* 101mm SYSTEM CAVITY TO ACCOMMODATE 50mm THICK INSULATION
D	* 50mm INSULATION (OPTION BY INSITE) FIRE STOP (OPTION BY INSITE)
*	OTHER OPTIONS AVAILABLE (PROJECT SPECIFIC) 111mm SYSTEM CAVITY FOR 75mm THICK INSULATION 136mm SYSTEM CAVITY FOR 100mm THICK INSULATION
	PARTS LIST
1	ENCLAD TM PORCELAIN TILE
2	ENCLAD EN01 ALUMINIUM SUPPORT PROFILE
3	ENCLAD EN01 ALUMINIUM HELPING HAND BRACKET
4	ENCLAD EN01 ALUMINIUM HORIZONTAL RAIL
5	ENCLAD EN01 ALUMINIUM TILE CLIP
6	ENCLAD TILE FIXING (STAINLESS STEEL)
7	ENCLAD BRACKET TO RAIL FIXING (STAINLESS STEEL)
8	ENCLAD RAIL TO RAIL FIXING (STAINLESS STEEL)
9	ENCLAD HOST STRUCTURAL FIXING (STAINLESS STEEL)
10	ENCLAD THERMAL ISOLATION PAD
11	ENCLAD ALUMINIUM FLASHING
17	CAVITY INSULATION (OPTION BY INSITE)
13	BUILDING WRAP / MEMBRANE (OPTION BY INSITE)
14	RIGID AIR BARRIER / SHEATHING BOARD (OPTION BY INSITE)
15	WALL INSULATION (BY OTHERS)
16	PLASTER BOARD (BY OTHERS)

Y

Thermosash



COPYRIGHT : THESE DESIGNS, DETAILS AND/OR SPECIFICATIONS AND THE COPYRIGHT THEREIN, REMAIN THE PROPERTY OF INSITE FACADES LTD.

DISCLAIMER : THESE DETAILS ARE PROVIDED FOR INDICATIVE PURPOSES ONLY. CONSTRUCTION/SYSTEM DETAILS CAN VAR DEPENDING ON PROJECT SPECIFIC SPECIFICATION AND ENSINEERING REQUIREMENTS. THE DESIGNEE IS RESPONSIBLE FOR ENSURING DETAILS SATISFY ALL NEW ZEALAND BUILDING CODE CLAUGES. THE DESIGNEER IS RESPONSIBLE FOR ENSURING

